

January 29, 2024

TO: Finance Advisory Committee

FROM: Ron Munds, General Manager

Adrienne Geidel, District Accountant

SUBJECT: Agenda Item 7 – 1/29/2024 FAC Meeting

Receive Quarterly Investment Report for Q4 2023 and the Annual

Investment Report for 2023

DESCRIPTION

This report includes our required quarterly investment report for Q4 2023 and the Annual Investment Report for 2023.

STAFF RECOMMENDATION

Motion: I recommend to the Board that the Board receive and file the Quarterly Investment Report for the fourth quarter of 2023 and the Annual Investment report for 2023.

Discussion

The District's Investment Policy requires the Finance Officer/Treasurer, which is the General Manager, to make quarterly and annual investment reports to the Board as detailed further below and in the attachments.

Annual Report

The Investment Policy requires that the District's Finance Officer/Treasurer (General Manager) to file an annual report (attached) which contains the following information:

- 1. Type of Investment
- 2. Institution/issuer
- Date of Maturity (if applicable)
- 4. Amount of deposit or cost of the security, including par and dollar amount invested on all securities, investments, and moneys held by the District
- Current market value of securities, with identification of the source of the valuation, for all securities held by the District as well as securities under the management of any outside party that is not also a local agency or the State of California Local Agency Investment Fund
- 6. Rate of Interest
- 7. Statement of compliance with the Statement of Investment Policy or the manner in which the portfolio is not incompliance
- 8. Statement of the District's ability to meet cash flow requirements, including any pool expenditure requirements, for the next six months, or an explanation as to why sufficient money may not be available
- 9. Accrued Interest (if applicable)
- Description of any of the District's funds, investments, or programs that are under the management of contracted parties, including lending programs

President

Marshall E. Ochylski

Vice President

Christine M. Womack

Directors

Charles L. Cesena Matthew D. Fourcroy Troy C. Gatchell

General Manager

Ron Munds

District Accountant

Robert Stilts, CPA

Unit Chief

John Owens

Battalion Chief Paul Provence

Mailing Address: P.O. Box 6064

Los Osos, CA 93412

Offices:

2122 9th Street, Suite 110 Los Osos, CA 93402

Phone: 805/528-9370 **FAX:** 805/528-9377

www.losososcsd.org

Quarterly Report

Policy: Finance Officer/Treasurer shall file a quarterly report that identifies the District's investments and their compliance with the District's Investment Policy. The quarterly report must be filed with the District's auditor and considered by the District's Board of Directors within fourty-five (45) days after the end of each quarter (i.e., by May 15, August 14, November 14, and February 14) (California Government Code § 53646).

Q4 Quarterly Report – For Funds Invested with Optimized Investment Partners

The total cash and investment portfolio book value (cost) held by the District as of December 31, 2023 was \$9,616,891 and total cash and investments held by the trustees was \$1,435,187.

Institution	Amount
Managed Investment Portfolio	\$7,366,308
State of CA Local Agency Investment Fund	\$16,358
California Asset Management Program (CAMP) Pooled Investment Fund	\$1,276,558
Mechanics Bank Cash/Time Deposits	\$902,448
Accrued and paid interest on investment	\$55,220

(Earned interest is the interest earned on investments over a specific time period, accrued interest is the interest that an investment has earned, but hasn't yet been received, and paid interest is the interest that has already been received as payment)

During the quarter, three investments totaling \$1,136,696 were purchased. U.S. Treasury Notes totaling: \$850,053 & Federal agency bond totaling: \$286,643. During the quarter, one investment matured, totaling \$532,000. The funds were reinvested in December.

As of December 31, 2023, the Weighted Yield to Maturity on the Managed Investment Portfolio was 4.70%.

At the end of this quarter, the Weighted Average Maturity of the Managed Investment Portfolio was 2.53 years.

The Federal Open Market Committee (FOMC) meets approximately every six weeks and determines the level of the Federal Funds Rate. At the September 20th meeting, the FOMC voted to maintain the Federal Funds Rate target range at its current level of 5.25-5.50%. At the December 13th meeting, the FOMC voted once again to maintain the Federal Funds Rate target range at its current level of 5.25-5.50%.

Q4 Quarterly Report – Wastewater Bond Reserve & Redemption Fund

• In the Wastewater Bond Reserve & Redemption Fund, the District holds Treasury Investments in US Bank as detailed in the attached "Detailed quarterly investment report fourth quarter of 2023."

Recent Maturities

In the Wastewater Bond Redemption Fund, one US Treasury Note for \$100,000 and matured on November 30, 2023. This investment resulted in \$2,718.10 in earnings. All earnings and income from these investments reduce future costs to taxpayers related to the wastewater debt.

The district also purchased one US Treasury note for \$99,638.55 (Nov 11) with a par value of \$100,000 that will mature on August 31, 2028. The interest rate is 4.125% and expected income and earnings after maturity are \$19,607.71. The note is held within our Wastewater Reserve Fund.

The District plans to reinvest the funds from the maturing treasury bills. Staff will review cash flow needs of the funds, legal reserve requirements, and current interest rates to determine the appropriate allocation of reserves and investments.

Compliance: The District's investments comply with the Investment Policy, California Government Code § 53646, and California Government Code § 16429.1.

Cash Flow: Based on our analysis, the District can meet cash flow requirements, including any pool expenditure requirements, for the next six months.

Attachments:

Annual Investment Report 2023 (5 pages)
Wastewater Detailed quarterly investment report fourth quarter of 2023
Optimized Detailed quarterly investment report fourth quarter of 2023
Summary of Cash & Investments Provided by Optimized Investment Partners
LAIF statement ending December 31, 2023 (Only Available Online)
Mechanics Bank statement ending December 29, 2023 (Only Available Online)
CAMP statement ending December 31, 2023 (Only Available Online)
US Bank statement ending December 31, 2023 (Only Available Online)

LOS OSOS COMMUNITY SERVICES DISTRICT 2023 ANNUAL INVESTMENT REPORT

Background

The purpose of the Investment Policy is to outline the guidelines and practices to be used in effectively managing the District's available cash and investment portfolio. It applies to all cash and investment assets of the District including but not limited to moneys held in sinking funds, reserves or designations, trust funds or surplus funds not required for the immediate necessities of the District. The primary objectives are safety, liquidity, yield and compliance with applicable California and Federal Law.

Permitted Investments

The District Finance Officer is authorized to deposit or invest District funds only in the following institutions and investments:

- 1. County pooled funds (California Government Code §§53635, 61053)
- 2. The Local Agency Investment Fund created by the California State Treasury (California Government Code § 16429.1)
- 3. One or more FDIC insured Banks and/or Savings and Loan Associations that are designated as District depositories by resolution of the Board of Directors (California Government Code § 61053).
- 4. Intra-District fund loans and transfers with a fair rate of return from one fund to another specifically authorized and evidenced by District resolution.
- 5. Investment funds collateralized as per California Government Code § 53652.
- 6. Such other financial institutions or securities that may be designated by the Board of Directors from time to time in compliance with California and Federal law.
- 7. Allowable investments instruments per California Government Code which are consistent with California Debt and Investment Advisory Commission's guidelines.

Prohibited Investments

The District's Finance Officer shall not invest in:

- 1. Inverse floaters, range notes or interest only strips that are derived from a pool of mortgages.
- 2. Any security that could result in a zero-interest accrual if held to maturity.
- 3. A state or federal credit union, if a member of the District's Board of Directors or an administrative officer also serves on the Board of Directors, or any committee appointed by the Board of Directors, or the credit committee or supervisory committee, of the state or federal credit union.
- 4. Those investments or institutions not permitted by this Policy, or by action of the Board of Directors.

Diversified Investments

Investments, other than investments referenced in paragraphs **6-A** (1) and (2) above, will be diversified to avoid losses that may be associated with any one investment.

Standards of Care

The Finance Officer is charged with managing the portfolio pursuant to the "Prudent Investor Standard." When investing, reinvesting, purchasing, acquiring, exchanging, selling and managing public funds in the District's investment portfolio, the Finance Officer shall act with care, skill, prudence, and diligence under the circumstances then prevailing, that a prudent person acting in a like capacity and familiarity with those matters would use in the conduct of funds of a like character and with like aims, to safeguard the principal and maintain the liquidity needs of the District.

Finance Officer shall disclose any material interest in financial institutions or professionals with which he/she conducts the District business, and shall comply with all applicable laws relating to conflicts of interest.

Annual Report Elements

The District's Investment Policy states that prior to February 14, of each year, the Finance Officer/Treasurer shall file and submit an annual report to the Board of Directors which will contain the following elements:

- 1. Type of Investment
- 2. Institution/issuer
- 3. Date of Maturity (if applicable)
- 4. Amount of deposit or cost of the security, including par and dollar amount invested on all securities, investments, and moneys held by the District
- 5. Current market value of securities, with identification of the source of the valuation, for all securities held by the District as well as securities under the management of any outside party that is not also a local agency or the State of California Local Agency Investment Fund
- 6. Rate of Interest
- 7. Statement of compliance with the Statement of Investment Policy or the manner in which the portfolio is not incompliance
- 8. Statement of the District's ability to meet cash flow requirements, including any pool expenditure requirements, for the next six months, or an explanation as to why sufficient money may not be available
- 9. Accrued Interest (if applicable)
- 10. Description of any of the District's funds, investments, or programs that are under the management of contracted parties, including lending programs

Statement of Compliance

All investment listed in Table 1 below are in compliance with the Investment Policy.

Statement of Cash Flow Requirements

The District has the ability to meet all cash flow requirements for the next six months.

Table 1: 2023 Annual Report Investment Summary ¹										
Institution	Type of Account	Account Balance	Interest Rate	Compliant	Interest Received ²					
Mechanics ³										
General Checking	Checking	\$415,575.76	0.5%	Yes	\$7,265 3					
Payroll	Checking	\$19,713.11	0.5%	Yes	See footnote 3					
Disbursement Reserve	Checking	\$102,793.69	0.5%	Yes	See footnote 3					
High Interest	Checking	\$364,365.10	4.07%	Yes	\$15,575.76					
US Bank										
Investment Account	Money Market	\$7,134,899.04	Varies	Yes	\$96,068.79					
	Notes and CD B	reakdowns that are	e invested.							
US Bank - Wastewater										
Redemption Fund	Money Market	\$383,248.62	0.01%	Yes	\$17,804.28 4					
Pre-Payment Fund	Money Market	\$7,485.92	0.01%	Yes	\$134.14 4					
Reserve Fund	Money Market	\$1,044,452.85	0.01%	Yes	\$17,474.80 4					
Reserve Fund	US Treasury Note	MD 02/29/2024	1.50%	Yes	See footnote 4					
Reserve Fund	US Treasury Note	MD 01/15/2025	1.13%	Yes	See footnote 4					
Reserve Fund	US Treasury Note	MD 08/31/2025	2.75%	Yes	See footnote 4					
Reserve Fund	US Treasury Note	MD 02/15/2026	1.63%	Yes	See footnote 4					
Reserve Fund	US Treasury Note	MD 07/31/2024	3.00%	Yes	See footnote 4					
Reserve Fund	US Treasury Note	MD 08/31/2027	3.13%	Yes	See footnote 4					
Reserve Fund	US Treasury Note	MD 07/31/2028	4.13%	Yes	See footnote 4					
LAIF										
	Pooled Money Investment	\$16,358.27	2.89%	Yes	\$13,755.03					
CAMP										
	Pooled Money Investment	\$1,276,557.54	5.55%	Yes	\$26,557.54					

¹ All balances as of 12/29/23

² Method of applying to the account the interest earned vary from the various banks

³ Mechanics Bank Accounts. Fees are subtracted from the interest accrued over the month and then any additional fees are debited from the General Checking account, so although we earned \$7,265 of interest in 2023, fees totaled \$8,521. The interest for the 4 accounts is consolidated.

⁴ US Bank-Wastewater Interest received is from the US Treasury Notes that matured during the Calendar year and applied to the appropriate account.

Table 2: Annual Report Investment Summary for US Bank Investment Account

		145.0 2.71	muai Keport investinei	it Guilling	ary for the Build	1111100111011117			
Institution	Type of Account	CUSIP Id	Security Description	Par Value	Book (Cost) Value	Account Balance (Market Value)	Interest Rate	Compliant	Interest Received
US Bank									
US Bank Investment Acct	CERTIFICATE OF DEPOSIT	61690DAZ1	MORGAN STANLEY BANK	\$ 244,000	\$ 244,000	\$ 242,714	4.40%	Yes	None-First Interest Payment in Jan 2024
US Bank Investment Acct	CERTIFICATE OF DEPOSIT	2546736B7	DISCOVER BANK	\$ 244,000	\$ 244,000	\$ 241,560	4.50%	Yes	None-First Interest Payment in Jan 2024
US Bank Investment Acct	CERTIFICATE OF DEPOSIT	95763PPD7	WESTERN ALLIANCE BANK	\$ 244,000	\$ 244,000	\$ 244,120	5.25%	Yes	None-First Interest Payment in Jan 2024
US Bank Investment Acct	CERTIFICATE OF DEPOSIT	25844MBG2	DORT FINANCIAL CU	\$ 247,000	\$ 247,000	\$ 247,425	4.85%	Yes	\$2,691.28
US Bank Investment Acct	CERTIFICATE OF DEPOSIT	20825WCA6	CONNEXUS CU	\$ 248,000	\$ 248,000	\$ 248,913	5.00%	Yes	\$5,197.81
US Bank Investment Acct	CERTIFICATE OF DEPOSIT	903572GH2	UINTA BANK	\$ 248,000	\$ 248,000	\$ 245,580	4.55%	Yes	\$4,730.01
US Bank Investment Acct	CERTIFICATE OF DEPOSIT	33715LFQ8	FIRST TECHNOLOGY FCU	\$ 248,000	\$ 248,000	\$ 249,275	5.30%	Yes	\$5,509.68
US Bank Investment Acct	CERTIFICATE OF DEPOSIT	35907XFG7	FRONTIER BANK	\$ 248,000	\$ 248,000	\$ 247,134	4.70%	Yes	\$4,885.94
US Bank Investment Acct	CERTIFICATE OF DEPOSIT	53052LAW9	LIBERTY FCU	\$ 248,000	\$ 248,000	\$ 249,287	5.30%	Yes	\$5,041.54
US Bank Investment Acct	CERTIFICATE OF DEPOSIT	91739JAA3	UTAH FIRST FCU	\$ 248,000	\$ 248,000	\$ 256,420	4.75%	Yes	\$4,937.91
			CERTIFICATE OF DEPOSIT	\$ 2,467,000	\$ 2,467,000	\$ 2,472,427			\$32,994.17
US Bank Investment Acct	FEDERAL AGENCY BOND/NOTE	3133EPNV3	Federal Farm Credit Bks-4.375	\$ 250,000	\$ 249,216	\$ 250,788	4.50%	Yes	\$2,734.38
US Bank Investment Acct	FEDERAL AGENCY BOND/NOTE	3133EPMB8	Federal Farm Credit Bks-4.125	\$ 250,000	\$ 247,066	\$ 249,003	4.64%	Yes	\$5,156.25
US Bank Investment Acct	FEDERAL AGENCY BOND/NOTE	3133ENP79	Federal Farm Credit Bks-4.250	\$ 250,000	\$ 247,129	\$ 248,635	5.22%	Yes	\$5,312.50
US Bank Investment Acct	FEDERAL AGENCY BOND/NOTE	3132X0PY1	Federal Agri Mtg Corp M T N - 3132X0PY1 3.000 02/23/2027	\$ 250,000	\$ 238,316	\$ 241,903	4.40%	Yes	\$3,750.00
US Bank Investment Acct	FEDERAL AGENCY BOND/NOTE	3130AXQK7	FEDERAL HOME LOAN BANKS BOND	\$ 275,000	\$ 286,643	\$ 283,674	3.80%	Yes	\$0.00
			FEDERAL AGENCY BOND/NOTE	\$ 1,275,000	\$ 1,268,369	\$ 1,274,002			\$16,953.13
US Bank Investment Acct	U.S. Treasury Bond/Note/Bill	91282CBS9	U S Treasury Note - 91282CBS9 1.250 03/31/2028	\$ 280,000	\$ 246,082	\$ 251,082	4.08%	Yes	\$1,750.00
US Bank Investment Acct	U.S. Treasury Bond/Note/Bill	91282CGC9	U S Treasury Note - 91282CGC9 3.875 12/31/2027	\$ 250,000	\$ 247,609	\$ 249,590	4.11%	Yes	None-First interest payment posted in Jan 2024 due to Dec month- end timing (hit on a Sunday)

US Bank Investment Acct	U.S. Treasury Bond/Note/Bill	91282CFM8	U S Treasury Note - 91282CFM8 4.125 09/30/2027	\$ 250,000	\$ 249,7	45 \$ 251,583	4.15%	Yes	\$5,156.25
US Bank Investment Acct	U.S. Treasury Bond/Note/Bill	912828YG9	U S Treasury Note - 912828YG9 1.625 09/30/2026	\$ 250,000	\$ 229,9	33 \$ 234,395	4.30%	Yes	\$2,031.25
US Bank Investment Acct	U.S. Treasury Bond/Note/Bill	91282CFK2	U.S. Treasury Note	\$ 250,000	\$ 244,0	38 \$ 246,318	4.65%	Yes	\$4,375.00
US Bank Investment Acct	U.S. Treasury Bond/Note/Bill	91282CED9	U.S. Treasury Note	\$ 260,000	\$ 246,5	38 \$ 251,235	4.96%	Yes	\$2,275.00
US Bank Investment Acct	U.S. Treasury Bond/Note/Bill	9128286Z8	U.S. Treasury Note	\$ 535,000	\$ 516,7	\$ 526,076	5.32%	Yes	\$0.00
US Bank Investment Acct	U.S. Treasury Bond/Note/Bill	91282CEG2	U.S. Treasury Note	\$ 520,000	\$ 508,4	97 \$ 516,121	5.32%	Yes	\$5,850.00
US Bank Investment Acct	U.S. Treasury Bond/Note/Bill	912797HF7	U.S. Treasury Note	\$ 578,000	\$ 563,0	75 \$ 569,671	5.32%	Yes	\$0.00
US Bank Investment Acct	U.S. Treasury Bond/Note/Bill	91282CCY5	U.S. Treasury Note	\$ 322,000	\$ 286,9	78 \$ 285,373	3.77%	Yes	\$0.00
US Bank Investment Acct	U.S. Treasury Bond/Note/Bill	912797FV4	U.S. Treasury Note	532,000.00	519,097.	***Matured investment***	5.320%	Yes	\$12,902.60
US Bank Investment Acct	U.S. Treasury Bond/Note/Bill	912796CS6	U.S. Treasury Note	526,000.00	519,577.	***Matured investment***	5.20%	Yes	\$6,422.46
			U.S. Treasury Bond/Note/Bill	\$ 4,553,000	\$ 4,377,9	22 \$ 4,439,443			\$40,762.56

Quarterly Wastewater Investment Account Report

Requirements District Policy and State Code

Table 1. Type of Investment Table 2. Institution/issuer

Table 3. Date of Maturity (if applicable)

Table

4. Amount of deposit or cost of the security, including par and dollar amount invested on all securities, investments, and moneys held by the District

Table 5. Current market value of securities, with identification of the source of the valuation, for all securities held by the District as well as securities under the management of any outside party that is not also a local agency or the State of California Local Agency Investment Fund

Table Staff Report

7. Statement of compliance with the Statement of Investment Policy or the manner in which the portfolio is not incompliance

8. Statement of the District's ability to meet cash flow requirements, including any pool expenditure requirements, for the next six months, or an explanation as to why sufficient money may not be available Staff Report

Table 9. Accrued Interest (if applicable) Table 10. Description of any of the District's funds, investments, or programs that are under the management of contracted parties, including lending programs

Fund	Type of Investment	Issuer	Rating	Purchase Date	Cost at Purchase	Date of Maturity	Par Amount (Returned at maturity)	Current market value of securities	Rate of Interest	Description of any of the District's funds	Total Expected Income and Gains at Maturity
Wastewater Reserve	U S TREASURY NOTE	U.S. Department of the Treasury	AAA (Moody's)	3/17/2022	198,474.18	02/29/2024	200,000.00	(on Dec 31, 2023) 198,786.00	1.500%	for the ntends Annual pasn vice on bonds.	7,379.08
Wastewater Reserve	U S TREASURY NOTE	U.S. Department of the Treasury	AAA (Moody's)	3/17/2022	194,670.40	01/15/2025	200,000.00	192,660.00	1.125%	ounts strict i urity bt ser	11,694.24
Wastewater Reserve	U S TREASURY NOTE	U.S. Department of the Treasury	AAA (Moody's)	5/18/2022	124,413.43	08/31/2025	125,000.00	121,685.00	2.750%	ired a onds. ntil m	11,879.88
Wastewater Reserve	U S TREASURY NOTE	U.S. Department of the Treasury	AAA (Moody's)	2/10/2022	198,344.60	02/15/2026	200,000.00	189,524.00	1.625%	in requ vater bo Notes u s pay an	14,690.73
Wastewater Reserve	U S TREASURY NOTE	U.S. Department of the Treasury	n/a	1/9/2023	108,645.59	07/31/2024	111,000.00	109,690.20	3.000%	k h wa: s a	7,548.49
Wastewater Reserve	U S TREASURY NOTE	U.S. Department of the Treasury	AAA (Moody's)	7/21/2023	111,459.94	08/31/2027	116,000.00	112,738.08	3.125%	Func /ment of ' old all Bil eerty tax r	19,443.93
Wastewater Reserve	U S TREASURY NOTE	U.S. Department of the Treasury	AAA (Moody's)	11/30/2023	99,638.55	07/31/2028	100,000.00	101,031.00	4.125%	repaym to holk proper	19,607.71
				TOTAL:	\$ 1,035,646.69		\$ 1,052,000.00	\$ 1,026,114.28			\$ 92,244.06

Other Assets within Wastewater Funds

Redemption	Cash/Money Market				381,841.70
Redemption	Accrued Income - per 12/31 Bank State	ment			1,406.92
Prepay	Cash/Money Market				7,454.50
Prepay	Accrued Income - per 12/31 Bank State	ment			31.42
Reserve	Cash/Money Market				9,497.38
Reserve	Accrued Income - per 12/31 Bank State	ment			8,841.19
				GRAND TOTAL:	\$ 1,435,187.39

Matured												
Wastewater Reserve	U S TREASURY NOTE	U.S. Department of the Treasury	AAA (Moody's)	5/18/2022	99,482.79	11/30/2023	100,000.00	2.125%	2,718.10			
Wastewater Redemption	U S TREASURY NOTE	U.S. Department of the Treasury	AAA (Moody's)	1/9/2023	177,990.24	08/31/2023	180,000.00	2.75%	5,168.46			
Wastewater Redemption	U S TREASURY BILL	U.S. Department of the Treasury	n/a	3/2/2023	364,924.27	08/31/2023	374,000.00	Zero coupon Treasury Bill	9,075.73			
Wastewater Reserve	U S TREASURY BILL	U.S. Department of the Treasury	n/a	1/9/2023	97,641.25	07/13/2023	100,000.00	Zero coupon Treasury Bill	2,358.75			
Wastewater Redemption	U S TREASURY BILL	U.S. Department of the Treasury	N/A	2/10/2022	504,346.36	08/11/2022	506,000.00	Zero coupon, interest is calculated as discount in purchase price.	1,653.64			
Wastewater Reserve	U S TREASURY BILL	U.S. Department of the Treasury	N/A	2/10/2022	199,346.39	08/11/2022	200,000.00	Zero coupon, interest is calculated as discount in purchase price.	653.61			
				TOTAL:	\$ 1,443,731.30		\$ 1,460,000.00		21,628.29			

Quarterly General Investment Account Report

Requirements District Policy and State Code

Table 1. Type of Investment

Table 2. CUSIP ID (unique number tied to a specific investment)

Table 3. Institution/issuer

Table 4. Date of Maturity (if applicable)

Table 5. Amount of deposit or cost of the security, including par and dollar amount invested on all securities, investments, and moneys held by the District

6. Current market value of securities, with identification of the source of the valuation, for all securities held by the District as well as securities under the management of any outside party

Table that is not also a local agency or the State of California Local Agency Investment Fund

Table 7. YTM (Yield to Maturity)

Staff Report 8. Statement of compliance with the Statement of Investment Policy or the manner in which the portfolio is not incompliance

9. Statement of the District's ability to meet cash flow requirements, including any pool expenditure requirements, for the next six months, or an explanation as to why sufficient money

Staff Report may not be available

Table 10. Accrued Interest (if applicable)

Table 11. Description of any of the District's funds, investments, or programs that are under the management of contracted parties, including lending programs

Fund	Type of Investment	CUSIP ID	Issuer		Purchase Date			Date of Maturity	_	:4\	mar of s	rent rket value ecurities Dec 31, 2023)	•	Total Expected Income and Gains at Maturity
Investment Acct.	CERTIFICATE OF DEPOSIT	61690DAZ1	MORGAN STANLEY BANK	NR	7/5/23	Ś	244,000	7/5/28	Ś	244,000	Ś	242,714	0 0440	\$ 53,738.83
Investment	CERTIFICATE OF DEPOSIT	2546736B7	DISCOVER BANK	NR	7/6/23	\$	244,000		\$	244,000	\$	241,560		\$ 43,950.08
Investment Acct.	CERTIFICATE OF DEPOSIT	95763PPD7	WESTERN ALLIANCE BANK	NR	7/7/23	\$	244,000	1/7/25	\$	244,000	\$	244,120	0.0525	\$ 19,302.74
Investment Acct.	CERTIFICATE OF DEPOSIT	25844MBG2	DORT FINANCIAL CU	NR	7/11/23	\$	247,000	7/12/27	\$	247,000	\$	247,425	0.0485	\$ 47,983.64
Investment Acct.	CERTIFICATE OF DEPOSIT	20825WCA6	CONNEXUS CU	NR	7/12/23	\$	248,000	7/13/26	\$	248,000	\$	248,913	0.0500	\$ 37,267.95
Investment Acct.	CERTIFICATE OF DEPOSIT	903572GH2	UINTA BANK	NR	7/12/23	\$	248,000	1/12/27	\$	248,000	\$	245,580	0.0455	\$ 39,571.29
Investment Acct.	CERTIFICATE OF DEPOSIT	33715LFQ8	FIRST TECHNOLOGY FCU	AA+	7/14/23	\$	248,000	7/14/25	\$	248,000	\$	249,275	0.0530	\$ 26,324.01
Investment Acct.	CERTIFICATE OF DEPOSIT	35907XFG7	FRONTIER BANK	NR	7/14/23	\$	248,000	7/14/26	\$	248,000	\$	247,134	0.0470	\$ 34,999.93
Investment Acct.	CERTIFICATE OF DEPOSIT	53052LAW9	LIBERTY FCU	NR	7/14/23	\$	248,000	7/14/25	\$	248,000	\$	249,287	0.0530	\$ 26,324.01

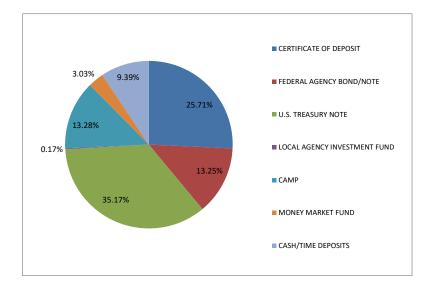
Investment	CERTIFICATE OF													
Acct.	DEPOSIT	91739JAA3	UTAH FIRST FCU	NR	7/14/23	\$	248,000	7/14/28	\$	248,000	\$	256,420	0.0475	\$ 58,964.55
			CERTIFICATE OF DEPOSIT			\$	2,467,000		\$	2,467,000	\$	2,472,427		\$ 388,427.03
	FEDERAL													
Investment Acct.	AGENCY		Federal Farm Credit Bks-											
7 1001.	BOND/NOTE	3133EPNV3	4.375	AA+	7/3/23	\$	249,216	3/30/26	\$	250,000	\$	250,788	0.0450	\$ 30,756.02
Investment	FEDERAL													
Acct.	AGENCY		Federal Farm Credit Bks-											
,	BOND/NOTE	3133EPMB8	4.125	AA+	7/3/23	\$	247,066	12/8/25	\$	250,000	\$	249,003	0.0464	\$ 27,921.52
Investment	FEDERAL													
Investment Acct.	AGENCY		Federal Farm Credit Bks-											
	BOND/NOTE	3133ENP79	4.250	AA+	7/3/23	\$	247,129	9/26/24	\$	250,000	\$	248,635	0.0522	\$ 15,939.59
Investment	FEDERAL													
Acct.	AGENCY		Federal Agri Mtg Corp MTN											
	BOND/NOTE	3132X0PY1	3.000	AA+	6/30/23	\$	238,316	2/23/27	\$	250,000	\$	241,903	0.0440	\$ 38,323.78
Investment	FEDERAL													
Acct.	AGENCY		FEDERAL HOME LOAN											
	BOND/NOTE	3130AXQK7	BANKS BOND	AA+	12/29/23	\$	286,643	12/8/2028	\$	275,000	\$	283,674	0.0380	\$ 53,895.17
			FEDERAL AGENCY											
			BOND/NOTE			\$	1,268,369		\$	1,275,000	\$	1,274,002		\$ 166,836.07
	Money Market		US BANK LIQUIDITY PLUS											
Acct.	Fund	USBLP3	CLASS Y	NR	N/A	\$	291,692		\$	291,692	\$	291,692	N/A	VARIES
			U.S. Bank Custodial Cash											
			Account			\$	291,692		\$	291,692	\$	291,692		VARIES
	U.S. Treasury					١.								
		91282CBS9	U.S. Treasury Note	AAA	6/30/23	\$	246,082	3/31/28	\$	280,000	\$	251,082	0.0408	\$ 47,752.68
	U.S. Treasury				_									
		91282CGC9	U.S. Treasury Note	AAA	6/30/23	\$	247,609	12/31/27	\$	250,000	\$	249,590	0.0411	\$ 45,864.92
	U.S. Treasury				_			- 1 1			_			
		91282CFM8	U.S. Treasury Note	NR	6/30/23	\$	249,745	9/30/27	Ş	250,000	\$	251,583	0.0415	\$ 44,098.51
	U.S. Treasury	040000000			s /20 /22	_ ا	222 225	0 /00 /00	_ ا	050 000	_	004.555		
		912828YG9	U.S. Treasury Note	AAA	6/30/23	\$	229,903	9/30/26	Ş	250,000	\$	234,395	0.0430	\$ 32,176.34
	U.S. Treasury				7 /0 /0 5	_ ا	044.555	0/45/05	_ ا	050 000	_	046.545		
		91282CFK2	U.S. Treasury Note	AAA	7/3/23	\$	244,038	9/15/25	\$	250,000	\$	246,318	0.0465	\$ 25,027.29
	U.S. Treasury	04000			7 /0 /0 5	_ ا	0.46.755	0 /4 = /0 =	_ ا	252 255	_	054.555		
		91282CED9	U.S. Treasury Note	AAA	7/3/23	\$	246,538	3/15/25	\$	260,000	\$	251,235	0.0496	\$ 20,804.81
	U.S. Treasury	042022575		l	7/2/22	_ ا	E46 703	c /20 /2 *	,	F2F 225	۸.	F26 276	0.0500	
Acct.	Bond/Note/Bill	9128286Z8	U.S. Treasury Note	AAA	7/3/23	\$	516,781	6/30/24	\$	535,000	\$	526,076	0.0532	\$ 27,342.11

1	U.S. Treasury Bond/Note/Bill	91282CEG2	U.S. Treasury Note	AAA	7/3/23	\$ 508,497	3/31/24	\$ 520,000	\$ 516,121	0.0532	\$ 20,159.34
1	U.S. Treasury Bond/Note/Bill	912797HF7	U.S. Treasury Note	NR	10/16/23	\$ 563,075	4/11/24	\$ 578,000	\$ 569,671	0.0532	\$ 14,608.48
1	U.S. Treasury Bond/Note/Bill	91282CCY5	U.S. Treasury Note	AAA	12/29/23	\$ 286,978	9/30/2028	\$ 322,000	\$ 285,373	0.0377	\$ 51,486.92
			U.S. Treasury Bond/Note/Bill			\$ 3,339,247		\$ 3,495,000	\$ 3,381,443		\$ 329,321.40
			Custodial Account Subtotals			\$ 7,366,308		\$ 7,528,692	\$ 7,419,563		\$ 884,584.50
Investment Acct.	JPA	N/A	CAMP		N/A	\$ 1,276,558		\$ 1,276,558	\$ 1,276,558	VARIES	VARIES
Investment Acct.	LAIF	N/A	LOCAL AGENCY INVESTMENT FUND		N/A	\$ 16,358		\$ 16,358	\$ 16,358	VARIES	VARIES
			POOLED INVESTMENTS ALL INVESTMENTS			\$ 1,292,916 \$ 8,659,224		\$ 1,292,916 \$ 8,821,608	\$ 1,292,916 \$ 8,712,479		

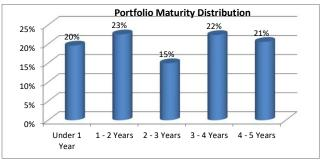
Matured											
Investment	U.S. Treasury	912797FV4	U.S. Treasury Note	***Matured	7/3/23	519,097.40	12/21/2023	532,000.00	N/A		
Acct.	Bond/Note/Bill			Investment!***						0.0532	\$ 12,937.90
Investment	U.S. Treasury	912796CS6	U.S. Treasury Note	***Matured	7/3/23	519,577.54	09/28/2023	526,000.00	N/A		
Acct.	Bond/Note/Bill			Investment!***						0.0520	\$ 6,439.91
											\$ 19,377.81

Los Osos Community Services District Investment Report for the Quarter Ended December 31, 2023

Portfolio Summary and Key Statistics



Portfolio Key Statistics	
PAR Value	\$ 9,779,276
Book Value (COST)	\$ 9,616,891
Market Value	\$ 9,670,146
Weighted Average Maturity (in years)	2.53
Weighted Yield to Maturity	4.70%



Excludes Pooled Investments and U.S. Bank Custodial Cash Account

U.S. Treasury Yields - Quarterly Comparison							
Maturity	Dec 2023	Sept 2023	Change				
3-Month	5.40%	5.55%	-0.15%				
1-Year	4.79%	5.46%	-0.67%				
2-Year	4.23%	5.03%	-0.80%				
3-Year	4.01%	4.80%	-0.79%				
5-Year	3.84%	4.60%	-0.76%				
10-Year	3 88%	4 59%	-0.71%				

2-Year U.S. Treasury Yield - Historical Data							
Dec 2023	Dec 2022	Dec 2021	Dec 2020				
4 23%	4 41%	0.73%	0.13%				

Portfolio Maturity	P.	AR Maturing	% Maturing
Under 1 Year	\$	1,305,000	20%
1 - 2 Years	\$	1,500,000	23%
2 - 3 Years	\$	996,000	15%
3 - 4 Years	\$	1,489,000	22%
4 - 5 Years	\$	1,369,000	21%
Total	\$	6,659,000	100%

Interest Earnings	FY2023		FY2024	Change	
Oct		\$	33,801	\$	-
Nov		\$	33,871	\$	-
Dec		\$	35,206	\$	-
Total for Quarter	\$	- \$	102,879	\$	

Note: Interest Earnings figures do not include capital gains or losses

% of Portfolio by Investment Type

Investment Type	% Held
CERTIFICATE OF DEPOSIT	25.71%
FEDERAL AGENCY BOND/NOTE	13.25%
U.S. TREASURY NOTE	35.17%
LOCAL AGENCY INVESTMENT FUND	0.17%
CAMP	13.28%
MONEY MARKET FUND	3.03%
CASH/TIME DEPOSITS	9.39%
ALL INVESTMENTS	100.00%

Summary of Cash and Investments as of December 31, 2023 Los Osos CSD

				% of
Investment Type	Par Value	Market Value	Book Value	Portfolio
Managed Investment Portfolio				
U.S. Bank Custodial Cash Account	291,692	291,692	291,692	2.64%
U.S. Treasury Bond/Note	3,495,000	3,381,443	3,339,247	30.21%
Federal Agency Bond/Note	1,275,000	1,274,002	1,268,369	11.48%
Certificate of Deposit	2,467,000	2,472,427	2,467,000	22.32%
Managed Investment Portfolio Subtotal	7,528,692	7,419,563	7,366,308	66.65%
Pooled Investments				
State of CA Local Agency Investment Fund	16,358	16,358	16,358	0.15%
CAMP	1,276,558	1,276,558	1,276,558	11.55%
Pooled Investments Subtotal	1,292,916	1,292,916	1,292,916	11.70%
Cash/Time Deposits	902,448	902,448	902,448	8.17%
Accrued Interest	55,220	55,220	55,220	
Total Cash & Investments Held by the District	9,779,276	9,670,146	9,616,891	87.01%
Held by Bank Trustee/Fiduciary Funds (1)				
Investment Agreements	0	0	0	0.00%
Cash with Fiscal Agents	1,435,187	1,435,187	1,435,187	12.99%
Restricted Cash	0	0	0	0.00%
U.S. Government	0	0	0	0.00%
Total Held by Bank Trustee/Fiduciary Funds	\$1,435,187	\$1,435,187	\$1,435,187	12.99%
Total Portfolio \$	11,214,463	\$ 11,105,334	\$ 11,052,079	100.00%

Notes:

- 1. Reflects bond proceeds and tax levy revenues held by trustee in accordance with bond covenants.
- 2. Par value is the principal amount of the investment on maturity.
- 3. Market values contained herein are received from sources we believe are reliable, however we do not guarantee their accuracy.
- 4. Book value is par value of the security plus or minus any premium or discount on the security.



Local Agency Investment Fund P.O. Box 942809 Sacramento, CA 94209-0001 (916) 653-3001

January 02, 2024

LAIF Home PMIA Average Monthly Yields

LOS OSOS COMMUNITY SERVICES DISTRICT

GENERAL MANAGER P.O. BOX 6064 LOS OSOS, CA 93412

Tran Type Definitions

1

Account Number:

December 2023 Statement

Account Summary

Total Deposit: 0.00 Beginning Balance: 16,358.27

Total Withdrawal: 0.00 Ending Balance: 16,358.27



P.O. Box 2200 Corona, CA 92878 800.797.6324 www.mechanicsbank.com

RETURN SERVICE REQUESTED

LOS OSOS COMMUNITY SERVICES DISTRICT BANKRUPTCY CASE NO 06-10548-RR BY LOS OSOS CSD DEBTOR-IN-POSSESSION PO BOX 6064 LOS OSOS CA 93412-6064

Statement Ending 12/29/2023

Page 1 of 4

Managing Your Accounts

Q

Client Services 800.797.6324

Online www.mechanicsbank.com

Mobile Download Our Mobile Apps



WATCH OUT FOR TECH SUPPORT SCAMS

Scammers pose as technology support representatives and offer to fix non-existent computer or technology issues. **Learn how to spot this scam at www.MechanicsBank.com/Security.**

Summary of Accounts

Account Type Account Number Ending Balance
PUBLIC CHECKING \$102,793.69



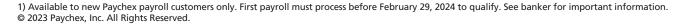


Sign up with Paychex today

Receive one year of complimentary digital W-2s¹

Discover why over a half a million businesses trust Paychex
— the industry leader — for their payroll processing.





PUBLIC CHECKING-XXXXXXXX

Account Summary

12/29/2023

 Date
 Description
 Amount

 12/01/2023
 Beginning Balance
 \$102,793.69

 0 Credit(s) This Period
 \$0.00

 0 Debit(s) This Period
 \$0.00

Overdraft and Returned Item Fees

Ending Balance

	Total for this period	Total year-to-date
Total Overdraft Fees	\$0.00	\$0.00
Total Returned Item Fees	\$0.00	\$0.00

\$102,793.69



P.O. Box 2200 Corona, CA 92878 800.797.6324 www.mechanicsbank.com

RETURN SERVICE REQUESTED

LOS OSOS COMMUNITY SERVICES DISTRICT PO BOX 6064 LOS OSOS CA 93412-6064

Statement Ending 12/29/2023

Page 1 of 12

Managing Your Accounts

Q

Client Services 800.797.6324

Online

www.mechanicsbank.com

Mobile Download Our Mobile Apps



WATCH OUT FOR TECH SUPPORT SCAMS

Scammers pose as technology support representatives and offer to fix non-existent computer or technology issues. **Learn how to spot this scam at www.MechanicsBank.com/Security.**

Summary of Accounts

Account Type Account Number Ending Balance
PUBLIC CHECKING \$364,365.10



Amount



Sign up with Paychex today

Receive one year of complimentary digital W-2s1

Discover why over a half a million businesses trust Paychex
— the industry leader — for their payroll processing.



1) Available to new Paychex payroll customers only. First payroll must process before February 29, 2024 to qualify. See banker for important information. © 2023 Paychex, Inc. All Rights Reserved.

PUBLIC CHECKING-XXXXXXXX

Account	Summary
---------	---------

Date Description		Amount	
12/01/2023 Beginning Balance		\$294,885.22	
	125 Credit(s) This Period	\$449,051.48	
	70 Debit(s) This Period	\$379,571.60	
12/29/2023	Ending Balance	\$364,365.10	

D	e	n	O	S	i	t	S
_	C	μ	v	J	ш	L	•

Date	Description	Amount
12/01/2023	DEPOSIT # 32208	\$1,866.96
12/06/2023	DEPOSIT # 32211	\$479.15
12/12/2023	DEPOSIT # 32184	\$50.00
12/12/2023	DEPOSIT # 32213	\$120.00
12/12/2023	DEPOSIT # 32212	\$220.00
12/12/2023	DEPOSIT # 32214	\$725.00
12/14/2023	DEPOSIT # 32185	\$16.50
12/14/2023	DEPOSIT # 32187	\$16.50
12/14/2023	DEPOSIT # 32188	\$16.50
12/14/2023	DEPOSIT # 32186	\$350.00
12/14/2023	DEPOSIT # 32215	\$667.08
12/15/2023	DEPOSIT # 32216	\$690.00
12/22/2023	DEPOSIT # 32228	\$11.00
12/22/2023	DEPOSIT # 32227	\$11.00
12/22/2023	DEPOSIT # 32217	\$30.00
12/22/2023	DEPOSIT # 32219	\$150.00
12/22/2023	DEPOSIT # 32218	\$265.00
12/22/2023	DEPOSIT # 32221	\$360.00

Electronic Credits

Date	Description	Amount
12/01/2023	TRANSFER PAYMENTUS LOCSD UTILITY PAYMENT	\$283.25
12/01/2023	BANKCARD MTOT DEP 510159341150076	\$846.23
12/01/2023	CHECKFREE LOS OSOS C 8888006456	\$1,617.00
12/01/2023	VENDOR PAY COUNTY OF SAN LU RMR* OI* 20231019* * 5171.00* 5171.00* 0.00\	\$5,171.00
12/04/2023	BANKCARD MTOT DEP 510159341150076	\$158.35
12/04/2023	METAVANTE CORP BILL PAYMT 04740	\$185.63
12/04/2023	BANKCARD MTOT DEP 510159341150076	\$337.50
12/04/2023	BANKCARD MTOT DEP 510159341150076	\$831.59
12/04/2023	CHECKFREE LOS OSOS C 8888006456	\$2,451.02
12/04/2023	Remote Deposit	\$18,504.31



PUBLIC CHECKING-XXXXXXXXXX (continued)

Electronic (Credits (continued) Description	Amount
12/05/2023	TRANSFER PAYMENTUS LOCSD UTILITY PAYMENT	\$93.35
12/05/2023	METAVANTE CORP BILL PAYMT 00729	\$99.05
12/05/2023	TRANSFER PAYMENTUS LOCSD UTILITY PAYMENT	\$174.35
12/05/2023	BANKCARD MTOT DEP 510159341150076	\$569.57
12/05/2023	COUNTY OF SAN LU VENDOR PAY	\$641.05
12/05/2023	CHECKFREE LOS OSOS C 8888006456	\$2,964.33
12/05/2023	Remote Deposit	\$50.00
12/05/2023	Remote Deposit	\$8,686.04
12/06/2023	TRANSFER PAYMENTUS LOCSD UTILITY PAYMENT	\$160.00
12/06/2023	METAVANTE CORP BILL PAYMT 00755	\$352.35
12/06/2023	BANKCARD MTOT DEP 510159341150076	\$415.30
12/06/2023	CHECKFREE LOS OSOS C 8888006456	\$1,161.05
12/06/2023	Remote Deposit	\$10,280.15
12/07/2023	TRANSFER PAYMENTUS LOCSD UTILITY PAYMENT	\$100.00
12/07/2023	BANKCARD MTOT DEP 510159341150076	\$441.50
12/07/2023	LOS OSOS COMMUNI LOCSD XXXXX2036	\$565.27
12/07/2023 12/07/2023	CHECKFREE LOS OSOS C 8888006456 Remote Deposit	\$676.90 \$7,259.92
12/07/2023	TRANSFER PAYMENTUS LOCSD UTILITY PAYMENT	\$50.00
12/08/2023	BANKCARD MTOT DEP 510159341150076	\$748.40
12/08/2023	CHECKFREE LOS OSOS C 8888006456	\$1,290.71
12/08/2023	VENDOR PAY COUNTY OF SAN LU RMR* OI* TCFFY24OCTME* * 166436.61*	\$166,436.61
12/08/2023	166436.61* 0.00\ Remote Deposit	\$9,902.15
12/11/2023	BANKCARD MTOT DEP 510159341150076	\$74.00
12/11/2023	TRANSFER PAYMENTUS LOCSD UTILITY PAYMENT	\$86.90
12/11/2023	METAVANTE CORP BILL PAYMT 00472	\$179.00
12/11/2023	BANKCARD MTOT DEP 510159341150076	\$670.88
12/11/2023	BANKCARD MTOT DEP 510159341150076	\$1,000.23
12/11/2023	CHECKFREE LOS OSOS C 8888006456	\$1,676.35
12/11/2023	Remote Deposit	\$5,448.41
12/12/2023	METAVANTE CORP BILL PAYMT 01144	\$23.28
12/12/2023	TRANSFER PAYMENTUS LOCSD UTILITY PAYMENT	\$234.25
12/12/2023	BANKCARD MTOT DEP 510159341150076	\$495.55
12/12/2023	CHECKFREE LOS OSOS C 8888006456	\$976.20
12/12/2023	Remote Deposit	\$5,099.12
12/12/2023	Remote Deposit	\$21,365.57
12/13/2023	METAVANTE CORP BILL PAYMT 00160	\$250.75
12/13/2023	BANKCARD MTOT DEP 510159341150076	\$1,386.15
12/13/2023	CHECKFREE LOS OSOS C 8888006456	\$1,613.95
12/13/2023 12/14/2023	Remote Deposit METAVANTE CORP BILL PAYMT 05716	\$4,946.66 \$139.85
12/14/2023	TRANSFER PAYMENTUS LOCSD UTILITY PAYMENT	\$360.15
12/14/2023	CHECKFREE LOS OSOS C 8888006456	\$698.28
12/14/2023	BANKCARD MTOT DEP 510159341150076	\$981.96
12/14/2023	Remote Deposit	\$5,164.19
12/15/2023	METAVANTE CORP BILL PAYMT 04689	\$148.25
12/15/2023	BANKCARD MTOT DEP 510159341150076	\$751.75
12/15/2023	CHECKFREE LOS OSOS C 8888006456	\$1,918.92
12/15/2023	Remote Deposit	\$5,582.16
12/18/2023	BANKCARD MTOT DEP 510159341150076	\$283.40
12/18/2023	BANKCARD MTOT DEP 510159341150076	\$416.74
12/18/2023	CHECKFREE LOS OSOS C 8888006456	\$537.05
12/18/2023	TRANSFER PAYMENTUS LOCSD UTILITY PAYMENT	\$608.82
12/18/2023	BANKCARD MTOT DEP 510159341150076	\$1,486.58
12/18/2023	LOCSD LOCSD BILL XXXXX4518	\$7,676.10
12/18/2023	LOCSD LOCSD BILL XXXXX4518	\$9,021.70
12/18/2023	LOCSD LOCSD BILL XXXXX4518	\$9,810.90



PUBLIC CHECKING-XXXXXXXX (continued)

Date	Credits (continued) Description	Amount
12/18/2023	LOCSD LOCSD BILL XXXXX4518	\$15,497.45
12/18/2023	LOCSD LOCSD BILL XXXXX4518	\$18,771.40
12/18/2023	Remote Deposit	\$3,160.82
12/18/2023	Remote Deposit	\$5,196.62
12/19/2023	LOS OSOS COMMUNI LOCSD XXXXX2036	\$74.00
12/19/2023	CHECKFREE LOS OSOS C 8888006456	\$155.90
12/19/2023	TRANSFER PAYMENTUS LOCSD UTILITY PAYMENT	\$200.00
12/19/2023	TRANSFER PAYMENTUS LOCSD UTILITY PAYMENT	\$262.12
12/19/2023	TRANSFER PAYMENTUS LOCSD UTILITY PAYMENT	\$938.16
12/19/2023	BANKCARD MTOT DEP 510159341150076	\$1,041.43
12/19/2023	Remote Deposit	\$2,387.23
12/20/2023	CHECKFREE LOS OSOS C 8888006456	\$276.46
12/20/2023	BANKCARD BTOT DEP 510159341150076	\$384.57
12/20/2023	TRANSFER PAYMENTUS LOCSD UTILITY PAYMENT	\$397.55
12/20/2023	Remote Deposit	\$527.13
12/21/2023	BANKCARD MTOT DEP 510159341150076	\$144.60
12/21/2023	Remote Deposit	\$579.33
12/22/2023	METAVANTE CORP BILL PAYMT 03933	\$139.85
12/22/2023	TRANSFER PAYMENTUS LOCSD UTILITY PAYMENT	\$264.55
12/22/2023	CHECKFREE LOS OSOS C 8888006456	\$1,242.00
12/22/2023	BANKCARD MTOT DEP 510159341150076	\$2,082.82
12/22/2023	VENDOR PAY COUNTY OF SAN LU RMR* OI* CALFIREREFUND* * 41362.98* 41362.98* 0.00\	\$41,362.98
12/22/2023	Remote Deposit	\$722.33
12/26/2023	BANKCARD BTOT DEP 510159341150076	\$99.80
12/26/2023	METAVANTE CORP BILL PAYMT 02597	\$271.30
12/26/2023	BANKCARD MTOT DEP 510159341150076	\$375.63
12/26/2023	CHECKFREE LOS OSOS C 8888006456	\$981.28
12/26/2023	BANKCARD MTOT DEP 510159341150076	\$2,096.84
12/27/2023	TRANSFER PAYMENTUS LOCSD UTILITY PAYMENT	\$126.12
12/27/2023	CHECKFREE LOS OSOS C 8888006456	\$179.00
12/27/2023	TRANSFER PAYMENTUS LOCSD UTILITY PAYMENT	\$200.00
12/27/2023	BANKCARD MTOT DEP 510159341150076	\$399.00
12/27/2023	Remote Deposit	\$4.669.32
12/28/2023	CHECKFREE LOS OSOS C 8888006456	\$219.45
12/28/2023	BANKCARD MTOT DEP 510159341150076	\$279.70
12/28/2023	Remote Deposit	\$218.00
12/29/2023	METAVANTE CORP BILL PAYMT 00234	\$80.00
12/29/2023	BANKCARD BTOT DEP 510159341150076	\$139.85
12/29/2023	CHECKFREE LOS OSOS C 8888006456	\$592.59
12/29/2023	Remote Deposit	\$1,651.63
Electronic		_
Date	Description	Amount
12/04/2023	ALLIED DELTA BILLPAY B2333558341802	\$782.47

Date	Description	Amount
12/04/2023	ALLIED DELTA BILLPAY B2333558341802	\$782.47
12/05/2023	OFCDEPOT ECHECK WEB PAY OfficeDepot	\$142.45
12/05/2023	OFCDEPOT ECHECK WEB PAY OfficeDepot	\$165.05
12/05/2023	MINER S ACE HARD 8054890158 M120149993536	\$171.59
12/05/2023	THE MCCLATCHY CO 267162 305-740-8440	\$506.80
12/05/2023	MINER S ACE HARD 8054890158 M120149986823	\$753.06
12/07/2023	LOS OSOS COMMUNI OptimizedI 121102036	\$875.62
12/07/2023	CARDMEMBER SERV WEB PYMT * * * * * * * * 1514	\$4,825.66
12/08/2023	LOS OSOS COMMUNI Coverall 121102036	\$271.00
12/12/2023	CalPERS UAL	\$10,978.84
12/12/2023	12.15.23 Payroll	\$48,703.81
12/14/2023	Pitney Bowes DIRECT DEB PBLeasing	\$168.66
12/14/2023	AFLAC COLUMBUS ACHPMT 68894776	\$354.44
12/18/2023	HUMANA, INC. INS PYMT 278135781001278	\$280.00



PUBLIC CHECKING-XXXXXXXX (continued)

Electronic	Electronic Debits (continued)							
Date	Description	Amount						
12/19/2023	Medical Pers	\$6,959.99						
12/20/2023	PREMPAYMNT * LINCOLN NATLIFE 91000011138098	\$936.27						
12/21/2023	Your Answering S Your Answe ST-C1N4W1S2V0C4	\$116.86						
12/21/2023	EDI/ACH VISION SERVICE P RMR* IV* XXXXXX5043* * 189.82\	\$189.82						
12/26/2023	EDI PYMNTS Golden State Wat NTE* OBI* {"accountId":"XXXXXX0000"}\	\$255.67						
12/27/2023	ACH & Checks	\$30,357.64						
12/28/2023	Payroll Transfer 2	\$15,990.96						
12/28/2023	LOS OSOS COMMUNI SWCA184108 121102036	\$219.50						
12/29/2023	SO CAL GAS PAID SCGC 1735158010	\$14.30						
12/29/2023	SO CAL GAS PAID SCGC 1714158018	\$31.24						
12/29/2023	SO CAL GAS PAID SCGC 0501172047	\$40.47						
12/29/2023	Pitney Purchase DIRECT DEB PBPurchasPwr	\$150.00						
12/29/2023	SO CAL GAS PAID SCGC 1494152227	\$172.94						
12/29/2023	WELLS FARGO BANK EFT DEBIT 000000014704899	\$427.94						
12/29/2023	LOS OSOS COMMUNI NBS GFG 121102036	\$3,098.41						
12/29/2023	PGANDE WEB ONLINE 77322042122823	\$12,105.95						

Other Debits

Date	Description	Amount
12/07/2023	Charge Back Item Check 10031	\$86.90
12/11/2023	Analysis Charges November 2023	\$610.53
12/20/2023	ACH RETURN ACCOUNT CLOSED	\$148.25
12/21/2023	ACH RETURN PAYMENT STOPPED	\$123.05

Checks Cleared

Check Nbr	Date	Amount	Check Nbr	Date	Amount	Check Nbr	Date	Amount
32359	12/06/2023	\$3,400.00	32386	12/05/2023	\$1,629.00	32398	12/14/2023	\$440.00
32375*	12/07/2023	\$1,121.19	32387	12/04/2023	\$3,300.00	32399	12/11/2023	\$90.09
32376	12/04/2023	\$200.00	32388	12/12/2023	\$2,060.36	32400	12/18/2023	\$1,081.02
32377	12/07/2023	\$186.98	32389	12/12/2023	\$271.00	32401	12/13/2023	\$11,767.50
32378	12/04/2023	\$1,503.05	32390	12/13/2023	\$375.00	32402	12/19/2023	\$16,129.70
32379	12/07/2023	\$6,737.31	32391	12/11/2023	\$268.13	32404*	12/26/2023	\$2,000.00
32380	12/05/2023	\$2,718.11	32392	12/12/2023	\$1,224.98	32405	12/21/2023	\$35.00
32381	12/13/2023	\$35.00	32393	12/15/2023	\$510.00	32406	12/20/2023	\$215.15
32382	12/11/2023	\$3,417.00	32394	12/12/2023	\$40.61	32407	12/18/2023	\$10,000.00
32383	12/07/2023	\$210.00	32395	12/12/2023	\$5,590.00	32408	12/19/2023	\$707.20
32384	12/11/2023	\$215.15	32396	12/19/2023	\$148,428.00	32409	12/19/2023	\$4,912.00
32385	12/06/2023	\$7,067.00	32397	12/11/2023	\$640.00	32410	12/20/2023	\$29.93
* 11: 4 1.:	and the second	and the same						

^{*} Indicates skipped check number

Daily Balances

Date	Amount	Date	Amount	Date	Amount
12/01/2023	\$304,669.66	12/12/2023	\$468,416.26	12/21/2023	\$370,009.08
12/04/2023	\$321,352.54	12/13/2023	\$464,436.27	12/22/2023	\$416,650.61
12/05/2023	\$328,544.22	12/14/2023	\$471,884.18	12/26/2023	\$418,219.79
12/06/2023	\$330,925.22	12/15/2023	\$480,465.26	12/27/2023	\$393,435.59
12/07/2023	\$325,925.15	12/18/2023	\$541,571.82	12/28/2023	\$377,942.28
12/08/2023	\$504,082.02	12/19/2023	\$369,493.77	12/29/2023	\$364,365.10
12/11/2023	\$507.976.89	12/20/2023	\$369.749.88		



Page 7 of 12

PUBLIC CHECKING-XXXXXXXX (continued)

Overdraft and Returned Item Fees

	Total for this period	Total year-to-date	
Total Overdraft Fees	\$0.00	\$0.00	
Total Returned Item Fees	\$0.00	\$0.00	



P.O. Box 2200 Corona, CA 92878 800.797.6324 www.mechanicsbank.com

RETURN SERVICE REQUESTED

LOS OSOS COMMUNITY SERVICES DISTRICT PAYROLL ACCOUNT PO BOX 6064 LOS OSOS CA 93412-6064

Statement Ending 12/29/2023

Managing Your Accounts © Client Services 800.797.6324

Online www.mechanicsbank.com

Mobile Download Our Mobile Apps



WATCH OUT FOR TECH SUPPORT SCAMS

Scammers pose as technology support representatives and offer to fix non-existent computer or technology issues. **Learn how to spot this scam at www.MechanicsBank.com/Security.**

Summary of Accounts

Account Type Account Number Ending Balance
PUBLIC CHECKING \$19,713.11





Sign up with Paychex today

Receive one year of complimentary digital W-2s1

Discover why over a half a million businesses trust Paychex
— the industry leader — for their payroll processing.



1) Available to new Paychex payroll customers only. First payroll must process before February 29, 2024 to qualify. See banker for important information. © 2023 Paychex, Inc. All Rights Reserved.

PUBLIC CHECKING-XXXXXXXX

Account Summary

Date	Description	Amount		
12/01/2023 Beginning Balance		\$54,982.34		
	5 Credit(s) This Period	\$112,991.24		
	27 Debit(s) This Period	\$148,260.47		
12/29/2023	Ending Balance	\$19,713.11		

Electronic Credits

	illo ologico					
Date	Description	Amount				
12/12/2023	CalPERS UAL	\$10,978.84				
12/12/2023	12.15.23 Payroll	\$48,703.81				
12/19/2023	Medical Pers	\$6,959.99				
12/27/2023	ACH & Checks	\$30,357.64				
12/28/2023	Payroll Transfer 2	\$15,990.96				

Electronic Debits

Date	Description	Amount
12/01/2023	EMPLOYMENT DEVEL EDD EFTPMT 446536800	\$1,748.88
12/01/2023	IRS USATAXPYMT 270373573542158	\$5,814.72
12/01/2023	LOS OSOS COMMUNI PAYROLL XXXXX2036	\$26,078.17
12/04/2023	1900 CALPERS 100000017367539	\$2,436.00
12/04/2023	3100 CALPERS 100000017316271	\$3,161.18
12/04/2023	3100 CALPERS 100000017316156	\$3,713.53
12/13/2023	1900 CALPERS 100000017370170	\$4,586.42
12/13/2023	1900 CALPERS 100000017370163	\$6,392.42
12/15/2023	EXPERTPAY EXPERTPAY 770504518	\$113.13
12/15/2023	EMPLOYMENT DEVEL EDD EFTPMT 1481720416	\$1,820.38
12/15/2023	IRS USATAXPYMT 270374943903620	\$6,335.90
12/15/2023	LOS OSOS COMMUNI PAYROLL XXXXX2036	\$28,785.64
12/18/2023	3100 CALPERS 100000017345448	\$80.05
12/18/2023	3100 CALPERS 100000017345487	\$2,096.23
12/18/2023	1900 CALPERS 100000017388235	\$2,454.21
12/18/2023	3100 CALPERS 100000017345355	\$3,713.53
12/26/2023	1800 CALPERS 100000017391342	\$6,959.99
12/29/2023	EXPERTPAY EXPERTPAY 770504518	\$56.33
12/29/2023	EMPLOYMENT DEVEL EDD EFTPMT 1879810656	\$1,741.90
12/29/2023	IRS USATAXPYMT 270376365637989	\$6,031.30
12/29/2023	LOS OSOS COMMUNI PAYROLL XXXXX2036	\$27,128.68



PUBLIC CHECKING-XXXXXXXX4702 (continued)

Checks Cleared									
Che	ck Nbr	Date	Amount	Check Nbr	Date	Amount	Check Nbr	Date	Amount
	6014	12/29/2023	\$391.34	6018	12/11/2023	\$186.83	6020	12/15/2023	\$2,374.25
	6017*	12/05/2023	\$3,128.97	6019	12/29/2023	\$472.86	6021	12/19/2023	\$457.63

^{*} Indicates skipped check number

Daily Balances

Date	Amount	Date	Amount	Date	Amount
12/01/2023	\$21,340.57	12/13/2023	\$57,417.87	12/27/2023	\$39,544.56
12/04/2023	\$12,029.86	12/15/2023	\$17,988.57	12/28/2023	\$55,535.52
12/05/2023	\$8,900.89	12/18/2023	\$9,644.55	12/29/2023	\$19,713.11
12/11/2023	\$8,714.06	12/19/2023	\$16,146.91		
12/12/2023	\$68,396.71	12/26/2023	\$9,186.92		

Overdraft and Returned Item Fees

	Total for this period	Total year-to-date
Total Overdraft Fees	\$0.00	\$0.00
Total Returned Item Fees	\$0.00	\$0.00



P.O. Box 2200 Corona, CA 92878 800.797.6324 www.mechanicsbank.com

RETURN SERVICE REQUESTED

LOS OSOS COMMUNITY SERVICES DISTRICT PO BOX 6064 LOS OSOS CA 93412-6064

Statement Ending 12/29/2023

Page 1 of 4

Managing Your Accounts

Q

Client Services 800.797.6324

Online

www.mechanicsbank.com

Mobile Download Our Mobile Apps



The "Per Check Charge" defined on your statement represents a \$15 charge for each check that exceeds the six check limitation on your account. Refer to Mechanics Bank's Account Agreement for additional information.

Summary of Accounts

Account Type Account Number Ending Balance
PUBLIC MONEY MARKET \$415,575.76






Sign up with Paychex today

Receive one year of complimentary digital W-2s1

Discover why over a half a million businesses trust Paychex
— the industry leader — for their payroll processing.





PUBLIC MONEY MARKET-XXXXXXXX

Account Summary		Interest Summary		
Date	Description	Amount	Description	Amount
12/01/2023	Beginning Balance	\$414,259.21	Interest Earned From 12/01/2023 Thr	ough 12/29/2023
	1 Credit(s) This Period	\$1,316.55	Annual Percentage Yield Earned	4.07%
	0 Debit(s) This Period	\$0.00	Interest Days	29
12/29/2023	Ending Balance	\$415,575.76	Interest Earned	\$1,316.55
			Interest Paid This Period	\$1,316.55
			Interest Paid Year-to-Date	\$15,575.76

Other Credits

Date	Description	Amount
12/29/2023	INTEREST	\$1,316.55

Daily Balances

Date	Amount
12/29/2023	\$415.575.76

Overdraft and Returned Item Fees

	Total for this period	Total year-to-date
Total Overdraft Fees	\$0.00	\$0.00
Total Returned Item Fees	\$0.00	\$0.00

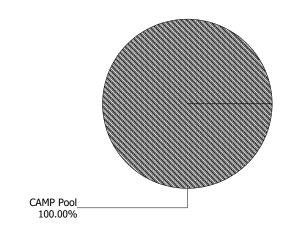


Account Statement - Transaction Summary

Los Osos Community Services District - Los Osos Community Services District

CAMP Pool	
Opening Market Value	1,270,566.18
Purchases	5,991.36
Redemptions	0.00
Unsettled Trades	0.00
Change in Value	0.00
Closing Market Value	\$1,276,557.54
Cash Dividends and Income	5.991.36

Asset Summary		
	December 31, 2023	November 30, 2023
CAMP Pool	1,276,557.54	1,270,566.18
Total	\$1,276,557.54	\$1,270,566.18
Asset Allocation		





Account Statement

Los Osos Co	ommunity Se	rvices District - Los Osos	Community Service	es District			
Trade Date	Settlement Date	Transaction Description			Share or Unit Price	Dollar Amount of Transaction	Total Shares Owned
CAMP Pool							
Opening Balan	ice						1,270,566.18
12/29/23	01/02/24	Accrual Income Div Reinvestmen	t - Distributions		1.00	5,991.36	1,276,557.54
Closing Balanc	ce						1,276,557.54
		Month of December	Fiscal YTD July-December				
Opening Balan	ice	1,270,566.18	0.00	Closing Balance		1,276,557.54	
Purchases		5,991.36	1,276,557.54	Average Monthly Balance		1,271,145.99	
Redemptions ((Excl. Checks)	0.00	0.00	Monthly Distribution Yield	d	5.55%	
Check Disburs	ements	0.00	0.00				
Closing Balanc	ce	1,276,557.54	1,276,557.54				
Cash Dividend	s and Income	5,991.36	26,557.54				



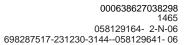


000638627038298 1465 058129164- 2-N-06 698287517-231230-3144--058129641- 06

Account Name: Los Osos Community Services District Limited Obligation Refunding Bonds Wastewater Assessment District No. 1 (Reassessment and Refunding of 2019) Redemption Fund

Page 2 of 8 December 1, 2023 to December 31, 2023

		MARKET VA
	Current Period 12/01/23 to 12/31/23	Year-to-Date 10/01/23 to 12/31/23
Beginning Market Value	\$246,290.87	\$113,466.96
Receipts		
Cash Receipts	135,550.43	267,109.74
Total Receipts	\$135,550.43	\$267,109.74
Asset Activity		
Taxable Dividends	787.37	2,170.69
Change in Accrued Income	619.55	500.83
Long Term Gains/Losses	0.02	0.02
Other Gains/Losses	0.38	0.38
Total Asset Activity	\$1,407.32	\$2,671.92
Net Change In Market Value	\$136,957.75	\$269,781.66
Ending Market Value	\$383,248.62	\$383,248.62

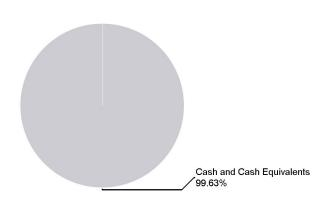




Account Name: Los Osos Community Services District Limited Obligation Refunding Bonds Wastewater Assessment District No. 1 (Reassessment and Refunding of 2019) Redemption Fund

Page 3 of 8 December 1, 2023 to December 31, 2023

			ASSET SUMMAR	
Assets	Current Period Market Value		Estimated Annual Income	
Cash and Cash Equivalents	381,841.70	99.63	19,021.10	
Total Assets	\$381,841.70	99.63	\$19,021.10	
Accrued Income	1,406.92	0.37		
Total Market Value	\$383,248.62	100.00		



Categories with a % of total less than 1% and Accrued Income amounts are suppressed from the Pie Chart





000638627038298 1465 058129164- 2-N-06 698287517-231230-3144--058129641- 06

Account Name: Los Osos Community Services District Limited Obligation Refunding Bonds Wastewater Assessment District No. 1 (Reassessment and Refunding of 2019) Redemption Fund

Page 4 of 8 December 1, 2023 to December 31, 2023

CASH SUMMARY

	Income Cash	Principal Cash	Total Cash
Beginning Balance 12/01/23	\$0.00	\$0.00	\$0.00
Taxable Dividends	787.37		787.37
Cash Receipts		135,550.43	135,550.43
Transfers	-787.75	787.75	0.00
Capital Gain Distributions	0.38	0.02	0.40
Net Money Market Activity		-136,338.20	-136,338.20
Ending Balance 12/31/23	\$0.00	\$0.00	\$0.00





Account Name: Los Osos Community Services District Limited Obligation Refunding Bonds Wastewater Assessment District No. 1 (Reassessment and Refunding of 2019) Redemption Fund

Page 5 of 8 December 1, 2023 to December 31, 2023

ASSET DETAIL								
Security Description Shares/Face Amt	Price	Market Value	Tax Cost/ Unit Cost	Unrealized Gain Loss	Percent of Total Portfolio	Estimated Annual Income	Estimated Current Yield	Accrued Income
Cash and Cash Equivalent								
U.S. Money Markets								
FIRST AMERICAN FUNDS INC SHS - 31846V807; FOCXX	Y-TREASURY OB	LIGATIONS FUND 380	1					
381,841.700	1.0000	381,841.70	381,841.70 1.00	0.00	99.63	19,021.10	4.98	1,406.92
Total U.S. Money Markets		\$381,841.70	\$381,841.70	\$0.00	99.63	\$19,021.10		\$1,406.92
Total Cash and Cash Equi	valents	\$381,841.70	\$381,841.70	\$0.00	99.63	\$19,021.10		\$1,406.92
Total Assets		\$381,841.70	\$381,841.70	\$0.00	99.63	\$19,021.10		\$1,406.92
Accrued Income		\$1,406.92	\$1,406.92		0.37			
Grand Total		\$383,248.62	\$383,248.62		100.00			
Estimated Current Yield							4.98	

ASSET DETAIL MESSAGES

Time of trade execution and trading party (if not disclosed) will be provided upon request.

When reliable third-party pricing cannot be obtained, assets are valued based on internal fair value methodologies. The values shown may not reflect actual market pricing to be realized upon a sale. While U.S. Bank believes its valuation methods are appropriate and consistent with those used by other market participants, the use of different methodologies could lead to a different measurement of fair value at reporting date.

Estimated Current Yield, Estimated Annual Income, and Accrued Income are estimates provided for informational purposes only and should not be relied on for making investment, trading, or tax decisions. The estimates may not represent the actual value earned by your investments and they provide no guarantee of what your investments may earn in the future.





000638627038298 1465 058129164- 2-N-06 698287517-231230-3144--058129641- 06

Account Name: Los Osos Community Services District Limited Obligation Refunding Bonds Wastewater Assessment District No. 1 (Reassessment and Refunding of 2019) Redemption Fund

Page 6 of 8 December 1, 2023 to December 31, 2023

TRANSACTION DETAIL							
Date	Activity	Description	Income Cash	Principal Cash	Tax Cost	Estimated Gain/Loss	
Beginning Balance 12/01/2023		\$0.00	\$0.00	\$245,503.50			
12/01/2023	Asset Income	Daily Rate Income on FIRST AMERICAN FUNDS INC SHS -Y-TREASURY OBLIGATIONS FUND 3801 For Period of 11/01/23 to 11/30/23 Due on 12/01/23, Trade Date 12/01/23, Contractual Settlement Date 12/01/23, CUSIP 31846V807, TICKER FOCXX	787.37				
12/01/2023	Purchases	Purchase 787.37 Units of FIRST AMERICAN FUNDS INC SHS -Y-TREASURY OBLIGATIONS FUND 3801 @ \$1.00, Trade Date 12/01/23, Contractual Settlement Date 12/01/23, CUSIP 31846V807, TICKER FOCXX		-787.37	787.37		
12/04/2023	Transfers	Cash Transfer - Portfolio Transfer From Primary (Income) , 1	-787.37				
12/04/2023	Transfers	Cash Transfer - Portfolio Transfer To Primary (Capital) , 1		787.37			
12/11/2023	Cash Receipts	Cash Receipt via Wire, FY 24 NOVEMBER MONTH END BALANCE PAYMENTS		135,550.43			
12/12/2023	Purchases	Purchase 135,550.43 Units of FIRST AMERICAN FUNDS INC SHS -Y-TREASURY OBLIGATIONS FUND 3801 @ \$1.00, Trade Date 12/12/23, Contractual Settlement Date 12/12/23, CUSIP 31846V807, TICKER FOCXX		-135,550.43	135,550.43		
12/21/2023	Sales/Maturities	Short Term Capital Gain Distribution 0.000001 USD FIRST AMERICAN FUNDS INC SHS -Y-TREASURY OBLIGATIONS FUND 3801 For 381,841.30 Units Due on 12/21/23 With Ex Date 12/20/23, Trade Date 12/21/23, Contractual Settlement Date 12/21/23, CUSIP 31846V807, TICKER FOCXX	0.38				
12/21/2023	Purchases	Purchase 0.38 Units of FIRST AMERICAN FUNDS INC SHS -Y-TREASURY OBLIGATIONS FUND 3801 @ \$1.00, Trade Date 12/21/23, Contractual Settlement Date 12/21/23, CUSIP 31846V807, TICKER FOCXX		-0.38	0.38		
12/21/2023	Sales/Maturities	Long Term Capital Gain Distribution 00 USD FIRST AMERICAN FUNDS INC SHS -Y-TREASURY OBLIGATIONS FUND 3801 For 381,841.30 Units Due on 12/21/23 With Ex Date 12/20/23, Trade Date 12/21/23, Contractual Settlement Date 12/21/23, CUSIP 31846V807, TICKER FOCXX		0.02		0.02	
12/21/2023	Purchases	Purchase 0.02 Units of FIRST AMERICAN FUNDS INC SHS -Y-TREASURY OBLIGATIONS FUND 3801 @ \$1.00, Trade Date 12/21/23, Contractual Settlement Date 12/21/23, CUSIP 31846V807, TICKER FOCXX		-0.02	0.02		





Account Name: Los Osos Community Services District Limited Obligation Refunding Bonds Wastewater Assessment District No. 1 (Reassessment and Refunding of 2019) Redemption Fund

Page 7 of 8 December 1, 2023 to December 31, 2023

TRANSACTION DETAIL (continued)							
Date	Activity	Description	Income Cash	Principal Cash	Tax Cost	Estimated Gain/Loss	
12/22/2023	Transfers	Cash Transfer - Portfolio Transfer From Primary (Income) , 1	-0.38				
12/22/2023	Transfers	Cash Transfer - Portfolio Transfer To Primary (Capital) , 1		0.38			
Ending Balance 12/31/2023		\$0.00	\$0.00	\$381,841.70	\$0.02		

TRANSACTION DETAIL MESSAGES

Estimates should not be used for tax purposes





000638627038298 1465 058129164- 2-N-06 698287517-231230-3144--058129641- 06

Account Name: Los Osos Community Services District Limited Obligation Refunding Bonds Wastewater Assessment District No. 1 (Reassessment and Refunding of 2019) Redemption Fund

Page 8 of 8 December 1, 2023 to December 31, 2023

	SALES AND MATURITIES									
Date	Description	Shares/ Face Amount	Tax Cost	Proceeds	Interest Sold	Estimated Gain/Loss				
Cash and Ca	ash Equivalents									
FIRST AMER	RICAN FUNDS INC SHS -Y-TREASURY OBLIGATIONS FUND 3801									
12/21/23	Short Term Capital Gain Distribution 0.000001 USD FIRST AMERICAN FUNDS INC SHS -Y-TREASURY OBLIGATIONS FUND 3801 For 381,841.30 Units Due on 12/21/23 With Ex Date 12/20/23, Trade Date 12/21/23, Contractual Settlement Date 12/21/23, CUSIP 31846V807, TICKER FOCXX	0.00	0.00	0.38	0.00	0.00				
12/21/23	Long Term Capital Gain Distribution 00 USD FIRST AMERICAN FUNDS INC SHS -Y-TREASURY OBLIGATIONS FUND 3801 For 381,841.30 Units Due on 12/21/23 With Ex Date 12/20/23, Trade Date 12/21/23, Contractual Settlement Date 12/21/23, CUSIP 31846V807, TICKER FOCXX	0.00	0.00	0.02	0.00	0.02				
Total FIRST A	AMERICAN FUNDS INC SHS -Y-TREASURY OBLIGATIONS	0.00	\$0.00	\$0.40	\$0.00	\$0.02				
Total Cash a	and Cash Equivalents	0.00	\$0.00	\$0.40	\$0.00	\$0.02				
Total Sales 8	& Maturities	0.00	\$0.00	\$0.40	\$0.00	\$0.02				

SALES AND MATURITIES MESSAGES

Short Term Gain/Loss: \$0.00 Long Term Gain/Loss: \$0.02

Estimates should not be used for tax purposes





Account Name: Los Osos Community Services District Limited Obligation Refunding Bonds Wastewater Assessment District No. 1 (Reassessment and Refunding of 2019) Prepayment Fund

Page 2 of 7 December 1, 2023 to December 31, 2023

		MARKET VA
	Current Period 12/01/23 to 12/31/23	Year-to-Date 10/01/23 to 12/31/23
Beginning Market Value	\$7,454.49	\$7,393.09
Asset Activity		
Taxable Dividends	30.30	91.31
Change in Accrued Income	1.12	1.51
Other Gains/Losses	0.01	0.01
Total Asset Activity	\$31.43	\$92.83
Net Change In Market Value	\$31.43	\$92.83
Ending Market Value	\$7,485.92	\$7,485.92

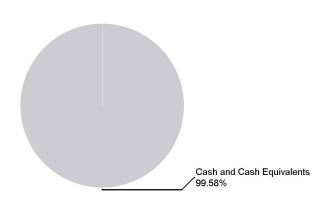




Account Name: Los Osos Community Services District Limited Obligation Refunding Bonds Wastewater Assessment District No. 1 (Reassessment and Refunding of 2019) Prepayment Fund

Page 3 of 7 December 1, 2023 to December 31, 2023

			ASSET SUMMA
Assets	Current Period Market Value	% of Total	Estimated Annual Income
Cash and Cash Equivalents	7,454.50	99.58	371.34
Total Assets	\$7,454.50	99.58	\$371.34
Accrued Income	31.42	0.42	
Total Market Value	\$7,485.92	100.00	



Categories with a % of total less than 1% and Accrued Income amounts are suppressed from the Pie Chart



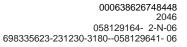


Account Name: Los Osos Community Services District Limited Obligation Refunding Bonds Wastewater Assessment District No. 1 (Reassessment and Refunding of 2019) Prepayment Fund

Page 4 of 7 December 1, 2023 to December 31, 2023

CASH SUMMARY

	Income Cash	Principal Cash	Total Cash
Beginning Balance 12/01/23	\$0.00	\$0.00	\$0.00
Taxable Dividends	30.30		30.30
Transfers	-30.31	30.31	0.00
Capital Gain Distributions	0.01		0.01
Net Money Market Activity		-30.31	-30.31
Ending Balance 12/31/23	\$0.00	\$0.00	\$0.00





Account Name: Los Osos Community Services District Limited Obligation Refunding Bonds Wastewater Assessment District No. 1 (Reassessment and Refunding of 2019) Prepayment Fund

Page 5 of 7 December 1, 2023 to December 31, 2023

			ASSE	T DETAIL				
Security Description Shares/Face Amt	Price	Market Value	Tax Cost/ Unit Cost	Unrealized Gain Loss	Percent of Total Portfolio	Estimated Annual Income	Estimated Current Yield	Accrued Income
Cash and Cash Equivalent								
U.S. Money Markets								
FIRST AMERICAN FUNDS INC SHS - 31846V807; FOCXX	Y-TREASURY OB	ELIGATIONS FUND 3801						
7,454.500	1.0000	7,454.50	7,454.50 1.00	0.00	99.58	371.34	4.98	31.42
Total U.S. Money Markets		\$7,454.50	\$7,454.50	\$0.00	99.58	\$371.34		\$31.42
Total Cash and Cash Equi	valents	\$7,454.50	\$7,454.50	\$0.00	99.58	\$371.34		\$31.42
Total Assets		\$7,454.50	\$7,454.50	\$0.00	99.58	\$371.34		\$31.42
Accrued Income		\$31.42	\$31.42		0.42			
Grand Total		\$7,485.92	\$7,485.92		100.00			
Estimated Current Yield							4.98	

ASSET DETAIL MESSAGES

Time of trade execution and trading party (if not disclosed) will be provided upon request.

When reliable third-party pricing cannot be obtained, assets are valued based on internal fair value methodologies. The values shown may not reflect actual market pricing to be realized upon a sale. While U.S. Bank believes its valuation methods are appropriate and consistent with those used by other market participants, the use of different methodologies could lead to a different measurement of fair value at reporting date.

Estimated Current Yield, Estimated Annual Income, and Accrued Income are estimates provided for informational purposes only and should not be relied on for making investment, trading, or tax decisions. The estimates may not represent the actual value earned by your investments and they provide no guarantee of what your investments may earn in the future.





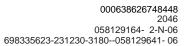
Account Name: Los Osos Community Services District Limited Obligation Refunding Bonds Wastewater Assessment District No. 1 (Reassessment and Refunding of 2019) Prepayment Fund

Page 6 of 7 December 1, 2023 to December 31, 2023

	TRANSACTION DETAIL									
Date	Activity	Description	Income Cash	Principal Cash	Tax Cost	Estimated Gain/Loss				
Beginning	Balance 12/01/2023		\$0.00	\$0.00	\$7,424.19					
12/01/2023	Asset Income	Daily Rate Income on FIRST AMERICAN FUNDS INC SHS -Y-TREASURY OBLIGATIONS FUND 3801 For Period of 11/01/23 to 11/30/23 Due on 12/01/23, Trade Date 12/01/23, Contractual Settlement Date 12/01/23, CUSIP 31846V807, TICKER FOCXX	30.30							
12/01/2023	Purchases	Purchase 30.30 Units of FIRST AMERICAN FUNDS INC SHS -Y-TREASURY OBLIGATIONS FUND 3801 @ \$1.00, Trade Date 12/01/23, Contractual Settlement Date 12/01/23, CUSIP 31846V807, TICKER FOCXX		-30.30	30.30					
12/04/2023	Transfers	Cash Transfer - Portfolio Transfer From Primary (Income) , 1	-30.30							
12/04/2023	Transfers	Cash Transfer - Portfolio Transfer To Primary (Capital) , 1		30.30						
12/21/2023	Sales/Maturities	Short Term Capital Gain Distribution 0.000001 USD FIRST AMERICAN FUNDS INC SHS -Y-TREASURY OBLIGATIONS FUND 3801 For 7,454.49 Units Due on 12/21/23 With Ex Date 12/20/23, Trade Date 12/21/23, Contractual Settlement Date 12/21/23, CUSIP 31846V807, TICKER FOCXX	0.01							
12/21/2023	Purchases	Purchase 0.01 Units of FIRST AMERICAN FUNDS INC SHS -Y-TREASURY OBLIGATIONS FUND 3801 @ \$1.00, Trade Date 12/21/23, Contractual Settlement Date 12/21/23, CUSIP 31846V807, TICKER FOCXX		-0.01	0.01					
12/22/2023	Transfers	Cash Transfer - Portfolio Transfer From Primary (Income) , 1	-0.01							
12/22/2023	Transfers	Cash Transfer - Portfolio Transfer To Primary (Capital) , 1		0.01						
Ending Ba	lance 12/31/2023		\$0.00	\$0.00	\$7,454.50	\$0.00				

TRANSACTION DETAIL MESSAGES

Estimates should not be used for tax purposes





Account Name: Los Osos Community Services District Limited Obligation Refunding Bonds Wastewater Assessment District No. 1 (Reassessment and Refunding of 2019) Prepayment Fund

Page 7 of 7 December 1, 2023 to December 31, 2023

SALES AND MATURITIES										
Date	Description	Shares/ Face Amount	Tax Cost	Proceeds	Interest Sold	Estimated Gain/Loss				
Cash and Ca	ash Equivalents									
FIRST AMER	RICAN FUNDS INC SHS -Y-TREASURY OBLIGATIONS FUND 380	1								
12/21/23	Short Term Capital Gain Distribution 0.000001 USD FIRST AMERICAN FUNDS INC SHS -Y-TREASURY OBLIGATIONS FUND 3801 For 7,454.49 Units Due on 12/21/23 With Ex Date 12/20/23, Trade Date 12/21/23, Contractual Settlement Date 12/21/23, CUSIP 31846V807, TICKER FOCXX	0.00	0.00	0.01	0.00	0.00				
Total Cash a	and Cash Equivalents	0.00	\$0.00	\$0.01	\$0.00	\$0.00				
Total Sales	& Maturities	0.00	\$0.00	\$0.01	\$0.00	\$0.00				

SALES AND MATURITIES MESSAGES

Short Term Gain/Loss: \$0.00 Long Term Gain/Loss: \$0.00

Estimates should not be used for tax purposes





Account Name: Los Osos Community Services District Limited Obligation Refunding Bonds Wastewater Assessment District No. 1 (Reassessment and Refunding of 2019) Reserve Fund

Page 2 of 11 December 1, 2023 to December 31, 2023

		MARKET VALUE		
	Current Period 12/01/23 to 12/31/23	Year-to-Date 10/01/23 to 12/31/23		
Beginning Market Value	\$1,033,903.99	\$1,021,381.29		
Asset Activity				
Taxable Interest	-1,378.74	-316.24		
Taxable Dividends	52.14	129.40		
Change in Accrued Income	3,329.10	5,779.20		
Long Term Gains/Losses		517.21		
Other Gains/Losses	0.01	0.01		
Change in Investment Value	8,546.35	16,961.98		
Total Asset Activity	\$10,548.86	\$23,071.56		
Net Change In Market Value	\$10,548.86	\$23,071.56		
Ending Market Value	\$1,044,452.85	\$1,044,452.85		

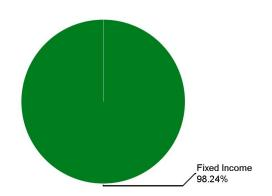




Account Name: Los Osos Community Services District Limited Obligation Refunding Bonds Wastewater Assessment District No. 1 (Reassessment and Refunding of 2019) Reserve Fund

Page 3 of 11 December 1, 2023 to December 31, 2023

			ASSET SUMMAI
Assets	Current Period Market Value	% of Total	Estimated Annual Income
Cash and Cash Equivalents	9,497.38	0.91	473.10
Fixed Income	1,026,114.28	98.24	23,017.50
Total Assets	\$1,035,611.66	99.15	\$23,490.60
Accrued Income	8,841.19	0.85	
Total Market Value	\$1,044,452.85	100.00	



Categories with a % of total less than 1% and Accrued Income amounts are suppressed from the Pie Chart



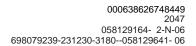


Account Name: Los Osos Community Services District Limited Obligation Refunding Bonds Wastewater Assessment District No. 1 (Reassessment and Refunding of 2019) Reserve Fund

Page 4 of 11 December 1, 2023 to December 31, 2023

CASH SUMMARY

	Income Cash	Principal Cash	Total Cash
Beginning Balance 12/01/23	\$0.00	\$0.00	\$0.00
Taxable Interest		-1,378.74	-1,378.74
Taxable Dividends	52.14		52.14
Transfers	-1,378.74	1,378.74	0.00
Capital Gain Distributions	0.01		0.01
Purchases		-99,638.55	-99,638.55
Net Money Market Activity		100,965.14	100,965.14
Ending Balance 12/31/23	-\$1,326.59	\$1,326.59	\$0.00





Account Name: Los Osos Community Services District Limited Obligation Refunding Bonds Wastewater Assessment District No. 1 (Reassessment and Refunding of 2019) Reserve Fund

Page 5 of 11 December 1, 2023 to December 31, 2023

			ASSE	T DETAIL				
Security Description			Tax Cost/	Unrealized	Percent of Total	Estimated	Estimated	Accrue
Shares/Face Amt	Price	Market Value	Unit Cost	Gain Loss	Portfolio	Annual Income	Current Yield	Income
Cash and Cash Equivalents	;							
U.S. Money Markets								
FIRST AMERICAN FUNDS INC SHS -Y-31846V807; FOCXX	-TREASURY OB	SLIGATIONS FUND 3801						
9,497.380	1.0000	9,497.38	9,497.38 1.00	0.00	0.91	473.10	4.98	40.03
Total U.S. Money Markets		\$9,497.38	\$9,497.38	\$0.00	0.91	\$473.10		\$40.03
Cash								
Principal Cash		1,326.59	1,326.59		0.13			
Income Cash		-1,326.59	-1,326.59		-0.13			
Total Cash		\$0.00	\$0.00	\$0.00	0.00	\$0.00		\$0.00
Total Cash and Cash Equiva	alents	\$9,497.38	\$9,497.38	\$0.00	0.91	\$473.10		\$40.03
Fixed Income								
U.S. Government Obligations								
U S TREASURY NOTE 1.5 % 29-FEB-20 91282CEA5; UST1524 Standard & Poors Rating: N/A Moodys Rating: Aaa	024							
200,000.000	99.3930	198,786.00	198,474.18 99.24	311.82	19.03	3,000.00	1.51	1,013.74
U S TREASURY NOTE 3 % 31-JUL-202- 91282CFA4; BQ7Y9Q5 Standard & Poors Rating: N/A Moodys Rating: N/A	4							
111,000.000	98.8200	109,690.20	108,645.59 97.88	1,044.61	10.50	3,330.00	3.04	1,393.53

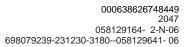




Account Name: Los Osos Community Services District Limited Obligation Refunding Bonds Wastewater Assessment District No. 1 (Reassessment and Refunding of 2019) Reserve Fund

Page 6 of 11 December 1, 2023 to December 31, 2023

ASSET DETAIL (continued)								
Security Description			Tax Cost/	Unrealized	Percent of Total	Estimated	Estimated	Accrued
Shares/Face Amt	Price	Market Value	Unit Cost	Gain Loss	Portfolio	Annual Income	Current Yield	Income
U S TREASURY NOTE 1.125 % 15- 91282CDS7; BP82NF8 Standard & Poors Rating: N/A Moodys Rating: Aaa	JAN-2025							
200,000.000	96.3300	192,660.00	194,670.40 97.34	-2,010.40	18.45	2,250.00	1.17	1,039.40
U S TREASURY NOTE 2.75 % 31-A 9128284Z0; BG0MNF3 Standard & Poors Rating: N/A Moodys Rating: Aaa	UG-2025							
125,000.000	97.3480	121,685.00	124,413.43 99.53	-2,728.43	11.65	3,437.50	2.82	1,161.57
U S TREASURY NOTE 1.625 % 15- 912828P46; BD2C0G0 Standard & Poors Rating: N/A Moodys Rating: Aaa	FEB-2026							
200,000.000	94.7620	189,524.00	198,344.60 99.17	-8,820.60	18.15	3,250.00	1.71	1,227.58
U S TREASURY NOTE 3.125 % 31-7 91282CFH9; UST3127 Standard & Poors Rating: N/A Moodys Rating: Aaa	AUG-2027							
116,000.000	97.1880	112,738.08	111,459.94 96.09	1,278.14	10.79	3,625.00	3.22	1,224.93
U S TREASURY NOTE 4.125 % 31-x 91282CHQ7; UST0028A Standard & Poors Rating: N/A Moodys Rating: Aaa	JUL-2028							
100,000.000	101.0310	101,031.00	99,638.55 99.64	1,392.45	9.67	4,125.00	4.08	1,740.41





Account Name: Los Osos Community Services District Limited Obligation Refunding Bonds Wastewater Assessment District No. 1 (Reassessment and Refunding of 2019) Reserve Fund

Page 7 of 11 December 1, 2023 to December 31, 2023

			ASSET DE	AIL (continued)				
Security Description			Tax Cost/	Unrealized	Percent of Total	Estimated	Estimated	Accrued
Shares/Face Amt	Price	Market Value	Unit Cost	Gain Loss	Portfolio	Annual Income	Current Yield	Income
Total U.S. Government Oblig	ations	\$1,026,114.28	\$1,035,646.69	-\$9,532.41	98.24	\$23,017.50		\$8,801.16
Total Fixed Income		\$1,026,114.28	\$1,035,646.69	-\$9,532.41	98.24	\$23,017.50		\$8,801.16
Total Assets		\$1,035,611.66	\$1,045,144.07	-\$9,532.41	99.15	\$23,490.60		\$8,841.19
Accrued Income		\$8,841.19	\$8,841.19		0.85			
Grand Total		\$1,044,452.85	\$1,053,985.26		100.00			
Estimated Correct Viold							2 27	

Estimated Current Yield 2.27

ASSET DETAIL MESSAGES

Time of trade execution and trading party (if not disclosed) will be provided upon request.

When reliable third-party pricing cannot be obtained, assets are valued based on internal fair value methodologies. The values shown may not reflect actual market pricing to be realized upon a sale. While U.S. Bank believes its valuation methods are appropriate and consistent with those used by other market participants, the use of different methodologies could lead to a different measurement of fair value at reporting date.

Estimated Current Yield, Estimated Annual Income, and Accrued Income are estimates provided for informational purposes only and should not be relied on for making investment, trading, or tax decisions. The estimates may not represent the actual value earned by your investments and they provide no guarantee of what your investments may earn in the future.





Account Name: Los Osos Community Services District Limited Obligation Refunding Bonds Wastewater Assessment District No. 1 (Reassessment and Refunding of 2019) Reserve Fund

Page 8 of 11 December 1, 2023 to December 31, 2023

		TRANSACTION DET	AIL			
Date	Activity	Description	Income Cash	Principal Cash	Tax Cost	Estimated Gain/Loss
Beginning	Balance 12/01/2023		\$0.00	\$0.00	\$1,046,470.66	
12/01/2023	Purchases	Purchase 100,000.00 Par Value of U S TREASURY NOTE 4.125 % 31-JUL-2028 @ 99.64% Paid Accrued Interest of \$1,378.74, Trade Date 11/30/23, Contractual Settlement Date 12/01/23, Traded through U.S. Bank Money Center, CUSIP 91282CHQ7, TICKER UST0028A		-99,638.55 -1,378.74	99,638.55	
12/01/2023	Transfers	Cash Transfer - Purchase Interest Transfer To 278125004 Los Osos CSD WW AD 1 19 RSV FD Primary (Capital), 1023539567	-1,378.74			
12/01/2023	Transfers	Cash Transfer - Purchase Interest Transfer From 278125004 Los Osos CSD WW AD 1 19 RSV FD Primary (Income), 1023539567		1,378.74		
12/01/2023	Sales/Maturities	Sale 101,017.29 Units of FIRST AMERICAN FUNDS INC SHS -Y-TREASURY OBLIGATIONS FUND 3801 @ \$1.00, Trade Date 12/01/23, Contractual Settlement Date 12/01/23, CUSIP 31846V807, TICKER FOCXX		101,017.29	-101,017.29	
12/01/2023	Asset Income	Daily Rate Income on FIRST AMERICAN FUNDS INC SHS -Y-TREASURY OBLIGATIONS FUND 3801 For Period of 11/01/23 to 11/30/23 Due on 12/01/23, Trade Date 12/01/23, Contractual Settlement Date 12/01/23, CUSIP 31846V807, TICKER FOCXX	52.14			
12/01/2023	Purchases	Purchase 52.14 Units of FIRST AMERICAN FUNDS INC SHS -Y-TREASURY OBLIGATIONS FUND 3801 @ \$1.00, Trade Date 12/01/23, Contractual Settlement Date 12/01/23, CUSIP 31846V807, TICKER FOCXX		-52.14	52.14	
12/21/2023	Sales/Maturities	Short Term Capital Gain Distribution 0.000001 USD FIRST AMERICAN FUNDS INC SHS -Y-TREASURY OBLIGATIONS FUND 3801 For 9,497.37 Units Due on 12/21/23 With Ex Date 12/20/23, Trade Date 12/21/23, Contractual Settlement Date 12/21/23, CUSIP 31846V807, TICKER FOCXX	0.01			
12/21/2023	Purchases	Purchase 0.01 Units of FIRST AMERICAN FUNDS INC SHS -Y-TREASURY OBLIGATIONS FUND 3801 @ \$1.00, Trade Date 12/21/23, Contractual Settlement Date 12/21/23, CUSIP 31846V807, TICKER FOCXX		-0.01	0.01	
Ending Ba	alance 12/31/2023		-\$1,326.59	\$1,326.59	\$1,045,144.07	\$0.00



Account Name: Los Osos Community Services District Limited Obligation Refunding Bonds Wastewater Assessment District No. 1 (Reassessment and Refunding of 2019) Reserve Fund

Page 9 of 11 December 1, 2023 to December 31, 2023

TRANSACTION DETAIL MESSAGES

Estimates should not be used for tax purposes





Account Name: Los Osos Community Services District Limited Obligation Refunding Bonds Wastewater Assessment District No. 1 (Reassessment and Refunding of 2019) Reserve Fund

Page 10 of 11 December 1, 2023 to December 31, 2023

	Date Description Face Amount Tax Cost Proceeds Interest Sold Cash and Cash Equivalents FIRST AMERICAN FUNDS INC SHS -Y-TREASURY OBLIGATIONS FUND 3801 12/01/23 Sale 101,017.29 Units of FIRST AMERICAN FUNDS INC SHS -Y-TREASURY OBLIGATIONS FUND 3801 @ \$1.00, Trade Date 12/01/23, Contractual Settlement Date 12/01/23, CUSIP 31846V807, TICKER FOCXX -101,017.29 -101,017.29 101,017.29 0.00 12/21/23 Short Term Capital Gain Distribution 0.000001 USD FIRST AMERICAN FUNDS INC SHS -Y-TREASURY OBLIGATIONS FUND 3801 For 9,497.37 Units Due on 12/21/23 With Ex Date 12/20/23, Trade Date 12/21/23, Contractual Settlement Date 12/21/23, CUSIP 31846V807, TICKER FOCXX 0.00 0.00 0.01 0.00 Total FIRST AMERICAN FUNDS INC SHS -Y-TREASURY OBLIGATIONS -101,017.29 -\$101,017.29 \$101,017.30 \$0.00					
Date	Description		Tax Cost	Proceeds	Interest Sold	Estimated Gain/Loss
Cash and Ca	ash Equivalents					
FIRST AMER	RICAN FUNDS INC SHS -Y-TREASURY OBLIGATIONS FUND 380 ⁻	1				
12/01/23	-Y-TREASURY OBLIGATIONS FUND 3801 @ \$1.00, Trade Date 12/01/23, Contractual Settlement Date 12/01/23, CUSIP 31846V807,	-101,017.29	-101,017.29	101,017.29	0.00	0.00
12/21/23	FUNDS INC SHS -Y-TREASURY OBLIGATIONS FUND 3801 For 9,497.37 Units Due on 12/21/23 With Ex Date 12/20/23, Trade Date 12/21/23, Contractual Settlement Date 12/21/23, CUSIP 31846V807,	0.00	0.00	0.01	0.00	0.00
Total FIRST FUND 3801	AMERICAN FUNDS INC SHS -Y-TREASURY OBLIGATIONS	-101,017.29	-\$101,017.29	\$101,017.30	\$0.00	\$0.00
Total Cash a	and Cash Equivalents	-101,017.29	-\$101,017.29	\$101,017.30	\$0.00	\$0.00
Total Sales	& Maturities	-101,017.29	-\$101,017.29	\$101,017.30	\$0.00	\$0.00

SALES AND MATURITIES MESSAGES

Short Term Gain/Loss: \$0.00 Long Term Gain/Loss: \$0.00

Estimates should not be used for tax purposes





Account Name: Los Osos Community Services District Limited Obligation Refunding Bonds Wastewater Assessment District No. 1 (Reassessment and Refunding of 2019) Reserve Fund

Page 11 of 11 December 1, 2023 to December 31, 2023

	BOND SUMMARY		
	Par Value	Market Value	Percent of Category
MATURITY			
2023	0.00	0.00	0.00
2024	311,000.00	308,476.20	30.06
2025	325,000.00	314,345.00	30.63
2026	200,000.00	189,524.00	18.47
2027	116,000.00	112,738.08	10.99
2028	100,000.00	101,031.00	9.85
Total of Category	1,052,000.00	\$1,026,114.28	100.00
MOODY'S RATING			
Aaa	941,000.00	916,424.08	89.31
N/A	111,000.00	109,690.20	10.69
Total of Category	1,052,000.00	\$1,026,114.28	100.00
S&P RATING			
N/A	1,052,000.00	1,026,114.28	100.00
Total of Category	1,052,000.00	\$1,026,114.28	100.00

BOND SUMMARY MESSAGES

Data contained within this section excluded Mutual Funds, Exchange Traded Funds, and Closed-Ended Funds.



LOS OSOS CSD ACCOUNT NUMBER Page 1 of 15 December 1, 2023 to December 31, 2023

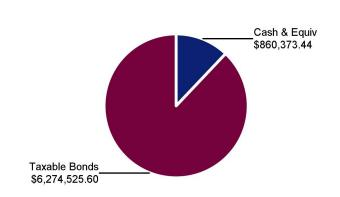
	MARKET VALUE SUMMARY										
	Current Period 12/01/23 to 12/31/23	Year-to-Date 06/13/23 to 12/31/23		Current Period 12/01/23	to 12/31/23						
Beginning Market Value	\$7,055,835.32	\$0.00	\$8,000,000 ₁	Change: 79,063	.72						
Taxable Interest	23,102.64	73,941.20	\$7,000,000								
Taxable Dividends	729.77	5,358.93	\$6,000,000								
Fees and Expenses	-125.00	-625.00	\$5,000,000								
Cash Receipts		7,000,000.00	\$4,000,000								
Change in Investment Value	55,356.31	56,223.91	\$3,000,000								
Ending Market Value	\$7,134,899.04	\$7,134,899.04	\$2,000,000 \$1,000,000								
			_{\$0} ∟								
				Beginning MV \$7,055,835.32	Ending MV \$7,134,899.04						



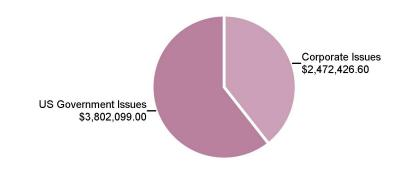
us bank.

LOS OSOS CSD ACCOUNT NUMBER Page 2 of 15 December 1, 2023 to December 31, 2023

			ASSET SUMMARY
Assets	Current Period Market Value	% of Total	Estimated Annual Income
Cash & Equivalents	860,373.44	12.10	42,271.22
Taxable Bonds	6,274,525.60	87.90	225,238.50
Total Market Value	\$7,134,899.04	100.00	\$267,509.72



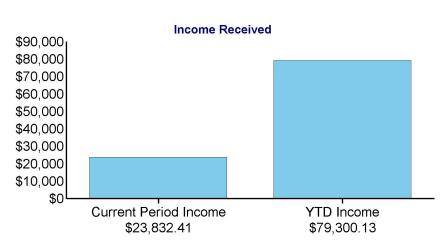
Fixed Income Summary





LOS OSOS CSD ACCOUNT NUMBER Page 3 of 15 December 1, 2023 to December 31, 2023

		INCOME SUMMARY
	Income Received Current Period	Income Received YTD
Taxable Interest	23,102.64	73,941.20
Taxable Dividends	729.77	5,358.93
Total Current Period Income	\$23,832.41	\$79,300.13







LOS OSOS CSD ACCOUNT NUMBER: Page 4 of 15 December 1, 2023 to December 31, 2023

	CASH SUMMARY		
	Principal Cash	Income Cash	Total Cash
Beginning Cash 12/01/2023	-\$50,838.56	\$50,838.56	\$0.00
Taxable Interest		23,102.64	23,102.64
Taxable Dividends		729.77	729.77
Fees and Expenses	-125.00		-125.00
Transfers	729.77	-729.77	0.00
Purchases	-830,897.55		-830,897.55
Sales	806,200.39		806,200.39
Net Money Market Activity			0.00
Ending Cash 12/31/2023	-\$74,930.95	\$73,941.20	-\$989.75



LOS OSOS CSD ACCOUNT NUMBER Page 5 of 15 December 1, 2023 to December 31, 2023

			ASSET D	ETAIL				
Security Description Sha	ares/Face Amt	Price	Market Value	Tax Cost	Unrealized Gain/Loss	Percent of Total Portfolio	Estimated Annual Income	Estimated Current Yield
Cash & Equivalents								
Cash/Money Market								
U S Treasury Bill - 912797HF7 04/11/2024	,							
	578,000.000	98.5590	569,671.02	563,074.88	6,596.14	8.0	29,990.98	5.26
US Bank Liquidity Plus Program - Class Y	n - USBLP3 **							
	291,692.170	1.0000	291,692.17	291,692.17	0.00	4.1	12,280.24	4.21
Total Cash/Money Mark	et		\$861,363.19	\$854,767.05	\$6,596.14	12.1	\$42,271.22	
Cash								
Principal Cash			-74,930.95	-74,930.95		-1.1		
Income Cash			73,941.20	73,941.20		1.0		
Total Cash			-\$989.75	-\$989.75	\$0.00	0.0	\$0.00	
Total Cash & Equivale	ents		\$860,373.44	\$853,777.30	\$6,596.14	12.1	\$42,271.22	
Taxable Bonds								
US Government Issues								
U S Treasury Note - 91282CE 2.250 03/31/2024	G2							
	520,000.000	99.2540	516,120.80	508,497.40	7,623.40	7.2	11,700.00	2.27
U S Treasury Note - 9128286Z 1.750 06/30/2024	7 8							
	535,000.000	98.3320	526,076.20	516,781.11	9,295.09	7.4	9,362.50	1.78



us bank.

LOS OSOS CSD ACCOUNT NUMBER Page 6 of 15 December 1, 2023 to December 31, 2023

			ASSET DETAIL	(continued)				
Security Description Shar	es/Face Amt	Price	Market Value	Tax Cost	Unrealized Gain/Loss	Percent of Total Portfolio	Estimated Annual Income	Estimated Current Yield
Federal Farm Credit Bks - 3133E 4.250 09/26/2024	ENP79							
	250,000.000	99.4540	248,635.00	247,128.50	1,506.50	3.5	10,625.00	4.27
U S Treasury Note - 91282CED9 1.750 03/15/2025	9							
	260,000.000	96.6290	251,235.40	246,537.72	4,697.68	3.5	4,550.00	1.81
U S Treasury Note - 91282CFK2 3.500 09/15/2025	2							
	250,000.000	98.5270	246,317.50	244,038.25	2,279.25	3.5	8,750.00	3.55
Federal Farm Credit Bks - 3133E 4.125 12/08/2025	EPMB8							
	250,000.000	99.6010	249,002.50	247,065.50	1,937.00	3.5	10,312.50	4.14
Federal Farm Credit Bks - 3133E 4.375 03/30/2026	EPNV3							
	250,000.000	100.3150	250,787.50	249,216.25	1,571.25	3.5	10,937.50	4.36
U S Treasury Note - 912828YG9 1.625 09/30/2026)							
	250,000.000	93.7580	234,395.00	229,903.00	4,492.00	3.3	4,062.50	1.73
Federal Agri Mtg Corp M T N - 3 3.000 02/23/2027	132X0PY1							
	250,000.000	96.7610	241,902.50	238,315.75	3,586.75	3.4	7,500.00	3.10
U S Treasury Note - 91282CFM8 4.125 09/30/2027	3							
	250,000.000	100.6330	251,582.50	249,745.25	1,837.25	3.5	10,312.50	4.10
U S Treasury Note - 91282CGC9 3.875 12/31/2027	9							
	250,000.000	99.8360	249,590.00	247,608.63	1,981.37	3.5	9,687.50	3.88
U S Treasury Note - 91282CBS9 1.250 03/31/2028								
	280,000.000	89.6720	251,081.60	246,082.48	4,999.12	3.5	3,500.00	1.39



LOS OSOS CSD ACCOUNT NUMBER: Page 7 of 15 December 1, 2023 to December 31, 2023

	ASSET DETAIL (continued)										
Security Description Shares/Fa	ace Amt	Price	Market Value	Tax Cost	Unrealized Gain/Loss	Percent of Total Portfolio	Estimated Annual Income	Estimated Current Yield			
U S Treasury Note - 91282CCY5 1.250 09/30/2028											
322	2,000.000	88.6250	285,372.50	286,977.99	-1,605.49	4.0	4,025.00	1.41			
Total US Government Issues			\$3,802,099.00	\$3,757,897.83	\$44,201.17	53.3	\$105,325.00				
Corporate Issues											
Western Alliance Bk Phoenix - 95763F C D 5.250 01/07/2025	PPD7										
	1,000.000	100.0490	244,119.56	244,000.00	119.56	3.4	12,810.00	5.25			
First Technology Federal - 33715LFQ8 C D 5.300 07/14/2025	3										
248	3,000.000	100.5140	249,274.72	248,000.00	1,274.72	3.5	13,144.00	5.27			
Liberty Fed Cr Un Evansville - 53052L C D 5.300 07/14/2025	AW9										
248	3,000.000	100.5190	249,287.12	248,000.00	1,287.12	3.5	13,144.00	5.27			
Connexus Credit Union Wausau - 2087 C D 5.000 07/13/2026	25WCA6										
	3,000.000	100.3680	248,912.64	248,000.00	912.64	3.5	12,400.00	4.98			
Frontier Bk Omaha Ne - 35907XFG7 C D 4.700 07/14/2026											
248	3,000.000	99.6510	247,134.48	248,000.00	-865.52	3.5	11,656.00	4.72			
Uinta Bk Mtn View Wyo - 903572GH2 C D 4.550 01/12/2027											
248	3,000.000	99.0240	245,579.52	248,000.00	-2,420.48	3.4	11,284.00	4.59			



3.74

us bank.

LOS OSOS CSD ACCOUNT NUMBER

Estimated Current Yield

Page 8 of 15 December 1, 2023 to December 31, 2023

			ASSET DETAIL	L (continued)				
Security Description	n Shares/Face Amt	Price	Market Value	Tax Cost	Unrealized Gain/Loss	Percent of Total Portfolio	Estimated Annual Income	Estimate Current Yiel
Discover Bk - 2546736 C D 4.500 07/06/2027	6B7							
	244,000.000	99.0000	241,560.00	244,000.00	-2,440.00	3.4	10,980.00	4.5
Dort Finl Cr Un Grand E C D 4.850 07/12/2027	Blanc - 25844MBG2							
	247,000.000	100.1720	247,424.84	247,000.00	424.84	3.5	11,979.50	4.8
Morgan Stanley Bk N A C D 4.400 07/05/2028	A - 61690DAZ1							
	244,000.000	99.4730	242,714.12	244,000.00	-1,285.88	3.4	10,736.00	4.4
Utah First Fed Credit - C D 4.750 07/14/2028	91739JAA3							
	248,000.000	103.3950	256,419.60	248,000.00	8,419.60	3.6	11,780.00	4.5
Total Corporate Is	ssues		\$2,472,426.60	\$2,467,000.00	\$5,426.60	34.7	\$119,913.50	
Total Taxable Be	onds		\$6,274,525.60	\$6,224,897.83	\$49,627.77	87.9	\$225,238.50	
Total Assets			\$7,134,899.04	\$7,078,675.13	\$56,223.91	100.0	\$267,509.72	

ASSET DETAIL MESSAGES

Time of trade execution and trading party (if not disclosed) will be provided upon request.



LOS OSOS CSD ACCOUNT NUMBER Page 9 of 15 December 1, 2023 to December 31, 2023

ASSET DETAIL MESSAGES (continued)

Publicly traded assets are valued in accordance with market quotations or valuation methodologies from financial industry services believed by us to be reliable. Assets that are not publicly traded may be reflected at values from other external sources. Assets for which a current value is not available may be reflected at a previous value or as not valued, at par value, or at a nominal value. Values shown do not necessarily reflect prices at which assets could be bought or sold. Values are updated based on internal policy and may be updated less frequently than statement generation.

**Your U.S. Bank Liquidity Plus Program as of 12/29/2023 was allocated as follows:

Total Balance \$291,692.17

Bank NameBalanceFirst Horizon Bank\$42,207.87State Bank of India\$73.91Wells Fargo Bank NA\$.01US Bank\$249,410.38

Excluded Bank Name

None



LOS OSOS CSD ACCOUNT NUMBER

Date

us bank.

Page 10 of 15 December 1, 2023 to December 31, 2023

	TRANSACTION DETAIL			
.	Income	Principal		

Posted	Activity	Description	Cash	Cash	Tax Cost
Beginnir	ng Balance 12/01/2023		\$50,838.56	-\$50,838.56	\$7,054,967.72
12/01/23	Asset Income	Interest Earned On Liberty Fed C D 5.300% 7/14/25 0.004356 USD/\$1 Pv On 248,000 Par Value Due 12/1/23	1,080.33		
12/01/23	Purchase	Purchased 1,080.33 Shares Of US Bank Liquidity Plus Class Y Trade Date 12/1/23 1,080.33 Shares At 1.00 USD		-1,080.33	1,080.33
12/08/23	Asset Income	Interest Earned On F F C B Deb 4.125% 12/08/25 0.020625 USD/\$1 Pv On 250,000 Par Value Due 12/8/23	5,156.25		
12/08/23	Purchase	Purchased 5,156.25 Shares Of US Bank Liquidity Plus Class Y Trade Date 12/8/23 5,156.25 Shares At 1.00 USD		-5,156.25	5,156.25
12/12/23	Asset Income	Interest Earned On Connexus Credit C D 5.000% 7/13/26 0.00411 USD/\$1 Pv On 248,000 Par Value Due 12/12/23	1,019.18		
12/12/23	Asset Income	Interest Earned On Uinta Bk C D 4.550% 1/12/27 0.00374 USD/\$1 Pv On 248,000 Par Value Due 12/12/23	927.45		
12/12/23	Purchase	Purchased 1,946.63 Shares Of US Bank Liquidity Plus Class Y Trade Date 12/12/23 1,946.63 Shares At 1.00 USD		-1,946.63	1,946.63
12/14/23	Asset Income	Interest Earned On First C D 5.300% 7/14/25 0.004356 USD/\$1 Pv On 248,000 Par Value Due 12/14/23	1,080.33		
12/14/23	Asset Income	Interest Earned On Frontier Bk C D 4.700% 7/14/26 0.003863 USD/\$1 Pv On 248,000 Par Value Due 12/14/23	958.03		
12/14/23	Asset Income	Interest Earned On Utah First Fed C D 4.750% 7/14/28 0.003904 USD/\$1 Pv On 248,000 Par Value Due 12/14/23	968.22		



LOS OSOS CSD ACCOUNT NUMBER Page 11 of 15 December 1, 2023 to December 31, 2023

ACCOUNT NUMBER December 1, 2023 to December 31, 2023						
TRANSACTION DETAIL (continued)						
Date Posted	Activity	Description	Income Cash	Principal Cash	Tax Cost	
12/14/23	Purchase	Purchased 3,006.58 Shares Of US Bank Liquidity Plus Class Y Trade Date 12/14/23 3,006.58 Shares At 1.00 USD		-3,006.58	3,006.58	
12/21/23	Sale	Matured 532,000 Par Value Of U S Treasury Bill 12/21/23 Trade Date 12/21/23 532,000 Par Value At 100 %		519,097.40	-519,097.40	
12/21/23	Asset Income	Interest Earned On U S Treasury Bill 12/21/23 532,000 Par Value At 100 %	12,902.60			
12/21/23	Purchase	Purchased 532,000 Shares Of US Bank Liquidity Plus Class Y Trade Date 12/21/23 532,000 Shares At 1.00 USD		-532,000.00	532,000.00	
12/22/23	Asset Income	Dividend Earned On US Bank Liquidity Plus Class Y	0.02			
12/22/23	Cash Disbursement	Cash Disbursement Transfer To Principal	-0.02			
12/22/23	Cash Receipt	Cash Receipt Transfer From Income		0.02		
12/22/23	Purchase	Purchased 0.02 Shares Of US Bank Liquidity Plus Class Y Trade Date 12/22/23 Reinvestment Of Income Received 12/22/23		-0.02	0.02	
12/26/23	Fee	Trust Fees Collected Charged For Period 11/01/2023 Thru 11/30/2023		-125.00		
12/26/23	Sale	Sold 125 Shares Of US Bank Liquidity Plus Class Y Trade Date 12/26/23 125 Shares At 1.00 USD		125.00	-125.00	
12/29/23	Asset Income	Dividend Earned On US Bank Liquidity Plus Class Y	729.75			
12/29/23	Cash Disbursement	Cash Disbursement Transfer To Principal	-729.75			





LOS OSOS CSD ACCOUNT NUMBER Page 12 of 15 December 1, 2023 to December 31, 2023

TRANSACTION DETAIL	(continued)
--------------------	-------------

Date Posted	Activity	Description	Income Cash	Principal Cash	Tax Cost
12/29/23	Cash Receipt	Cash Receipt Transfer From Income		729.75	
12/29/23	Purchase	Purchased 729.75 Shares Of US Bank Liquidity Plus Class Y Trade Date 12/29/23 Reinvestment Of Income Received 12/29/23		-729.75	729.75
12/29/23	Purchase	Purchased 322,000 Par Value Of U S Treasury Nt 1.250% 9/30/28 Trade Date 12/28/23 Purchased Through Proequities Inc. 322,000 Par Value At 89.1236 %		-286,977.99	286,977.99
12/29/23	Purchase Accrued Interest	Paid Accrued Interest On Purchase Of U S Treasury Nt 1.250% 9/30/28 Income Debit 989.75- USD	-989.75		
12/29/23	Sale	Sold 286,977.99 Shares Of US Bank Liquidity Plus Class Y Trade Date 12/29/23 286,977.99 Shares At 1.00 USD		286,977.99	-286,977.99
	Purchase	Combined Purchases For The Period 12/ 1/23 - 12/31/23 Of First Am Govt Ob Fd Cl Y		-543,275.73	543,275.73
	Sale	Combined Sales For The Period 12/ 1/23 - 12/31/23 Of First Am Govt Ob Fd Cl Y		543,275.73	-543,275.73
Ending E	3alance 12/31/2023		\$73,941.20	-\$74,930.95	\$7,079,664.88



LOS OSOS CSD ACCOUNT NUMBER Page 13 of 15 December 1, 2023 to December 31, 2023

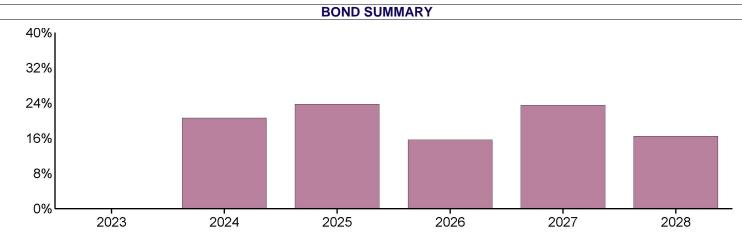
SALE/MATURITY SUMMARY					
	Settlement Date	Description	Tax Cost	Proceeds	Estimated Gain/Loss
Cash and Equivalents					
U S Treasury Bill 12/21/2023 912797FV4					
	12/21/23	Matured 532,000 Par Value Trade Date 12/21/23 532,000 Par Value At 100 %	-519,097.40	519,097.40	
US Bank Liquidity Plus - Class Y USBLP3	Program				
	12/26/23	Sold 125 Shares Trade Date 12/26/23 125 Shares At 1.00 USD	-125.00	125.00	
	12/29/23	Sold 286,977.99 Shares Trade Date 12/29/23 286,977.99 Shares At 1.00 USD	-286,977.99	286,977.99	
Total US Bank Liquidity	Plus Program -		-\$287,102.99	\$287,102.99	\$0.00
Total Cash and Equivale	ents		-\$806,200.39	\$806,200.39	\$0.00
Total Sales & Maturities	<u> </u>		-\$806,200.39	\$806,200.39	\$0.00

SALE/MATURITY SUMMARY MESSAGES





LOS OSOS CSD ACCOUNT NUMBER: Page 14 of 15 December 1, 2023 to December 31, 2023



	Par Value	Market Value	Percentage of Category
MATURITY			
2023	0.00	0.00	0.00
2024	1,305,000.00	1,290,832.00	20.58
2025	1,500,000.00	1,489,236.80	23.74
2026	996,000.00	981,229.62	15.64
2027	1,489,000.00	1,477,639.36	23.54
2028	1,094,000.00	1,035,587.82	16.50
Total of Category	\$6,384,000.00	\$6,274,525.60	100.00
MOODY'S RATING			
Aaa	3,667,000.00	3,560,196.50	56.74
N/A	1,481,000.00	1,469,873.54	23.43
NOT RATED	1,236,000.00	1,244,455.56	19.83
Total of Category	\$6,384,000.00	\$6,274,525.60	100.00



LOS OSOS CSD ACCOUNT NUMBER: Page 15 of 15 December 1, 2023 to December 31, 2023

BOND SUMMARY (continued)				
	Par Value	Market Value	Percentage of Category	
S&P RATING				
AA+ N/A NOT RATED	750,000.00 3,167,000.00 2,467,000.00	748,425.00 3,053,674.00 2,472,426.60	11.93 48.67 39.40	
Total of Category	\$6,384,000.00	\$6,274,525.60	100.00	

BOND SUMMARY MESSAGES

Data contained within this section excluded Mutual Funds, Exchange Traded Funds, and Closed-Ended Funds.